Disease Along the River

A Case Study and Cholera Outbreak Game

by

Andrea Nicholas and Isabella Villano Department of Neurobiology and Behavior University of California, Irvine

Instructions: This document contains the Action Cards for the game in the case study "Disease Along the River." Ideally the cards should be printed out on card stock using a printer that is capable of two-sided printing. Start printing on page 2 so that this instruction page does not print out. The cards are dotted only on one side to assist in cutting. The numbers on the front of the card should match the back. There are a total of ten cards for each villager. Each sheet yields nine cards; the final rainstorm cards ("S" for "Storm") are included at the end of the document. These rainstorm cards are optional—if preferred, the instructor can read out the relevant directions for this part of the game as outlined in the Teaching Notes. If the rainstorm cards are used, they should be inserted between Rounds 4 and 5 once the cards are cut and stacked.





Villager 1A Villager 1A Villager 1A

5 R 4

Villager 1A Villager 1A Villager 1A

Villager 1A	Villager 1A	Villager 1A
1. You are a goat herder living at a high elevation in Village A. It is time to take your goats to pasture. <i>Action!</i> None	2. Your goats are feeling thirsty. Bring them to the river to drink! <i>Action!</i> Collect 6 beads from the Village A water supply.	3. Your goats make waste near the river. <i>Action!</i> Place 6 of your beads into the Village A water supply.
Villager 1A 4. Bring your goats home from the river and milk them. Collect the milk. <i>Action!</i> None	5. Head down to the river and collect some drinking water for your journey to Village #4. <i>Action!</i> Take 6 beads from the Village A water supply.	Villager 1A <i>Replication!</i> Group the foreign beads in your personal cup by color. Count the number of beads in each color group and multiply X 5. Increase the quantity of each color in your personal supply by that amount. Mix up your cup.
6. You arrive at Village D after a long journey on foot. Nature calls. Village D practices open defecation so you walk down to the river to relieve yourself. <i>Action!</i> Place 6 beads into Village D's water supply.	7. You get wind that there is going to be a celebration at Village E. Make your way quickly to Village E. Party! Action! Randomly exchange 2–3 beads with 5 other people.	Villager 1A8.Return home to Village A. Nature calls!Add 6 beads to the village water supply



Villager 2A	Villager 2A	Villager 2A
 You are living in Village A. This is a village known for its delicious goat cheese. Your home is short on fresh water. Go collect some water from the river. Action! Collect 4 white beads from the Village A water supply. 	2. Bring back the water you collected and use it for bathing and cleaning your home. <i>Action!</i> None	3. You decide to take a trip with your neighbor to Village D. You bring some of your best goat cheese for trade. After arriving at Village D, stop to quench your thirst. <i>Action!</i> Pickup 3 white and 3 color beads from Village D's water supply.
Villager 2A	Villager 2A	Villager 2A
4. You return home from your visit to Village D. Nature calls! Your home Village A practices open defecation. Walk down to river to relieve yourself. <i>Action!</i> Place 6 beads in the water supply. 2 of the 6 should not be your own color.	5. You've been away traveling and your goats are hungry. Take them to pasture. <i>Action!</i> None	<i>Replication!</i> Group the foreign beads in your personal cup by color. Count the number of beads in each color group and multiply X 5. Increase the quantity of each color in your personal supply by that amount. Mix up your cup.
Villager 2A	Villager 2A	Villager 2A
6. Bring your goats down to the river to drink. Your goats make waste at the river. <i>Action!</i> Drop 6 beads into your water supply.	7. You heard that there is going to be a celebration at Village E. Party! Travel to Village E. <i>Action!</i> Randomly exchange 2–3 beads with 5 other people.	8. Return home. Nature calls! <i>Action!</i> Place 6 beads into the water supply.





Villager 3A Villager 3A Villager 3A

5 R 4



Villager 3A	Villager 3A	Villager 3A
 You are living in Village A. This village is known for raising goats. Its time to wash some clothes down at the river. Action! Put 2 of your beads into the Village A water supply. Collect 2 white beads. 	2. Hang your clean clothes out to dry and get dressed for a journey to another village. <i>Action!</i> None	3. Accompany your neighbor to Village D. It is a long walk to Village D! After you arrive, have a drink. <i>Action!</i> Pickup 3 white and 3 colored beads from Village D' s water supply.
4. Return home from your visit. Nature calls! Village A practices open defecation. You must go to the river to relieve yourself. <i>Action!</i> Place 6 beads into the Village A water supply. 2–6 beads should not be your own color.	5. You've been away and your goats are hungry. Take your goats to pasture. <i>Action!</i> None	Villager 3A <i>Replication!</i> Group the foreign beads in your personal cup by color. Count the number of beads in each color group and multiply X 5. Increase the quantity of each color in your personal supply by that amount. Mix up your cup.
6. Meet your friend down at the river and exchange some goats. <i>Action!</i> Trade 4 beads with Villager #2.	7. You got wind that there is going to be a celebration at Village E. Party! Quickly travel to Village E. <i>Action!</i> Randomly exchange 2–3 beads with 5 other people.	Villager 3A 8. Return home. Nature calls! Visit the latrine. <i>Action!</i> Add 6 beads into the water supply.

Villager 4A Villager 4A Villager 4A



Villager 4A Villager 4A Villager 4A

5 R 4



Villager 4A 1. You are a goat herder from Village A. You are working out in the fields far from the river, tending your herd of goats. <i>Action!</i> None	Villager 4A 2. Your goats are full. You bring them back to their pen. <i>Action!</i> None	Villager 4A3.After a hard day's work, Nature calls! Village A practices open defecation. You walk down to the river to relieve yourself.You walk down to the river to relieve yourself.Action! Place 6 beads into the Village A water supply.
4. Travel to Village C for a visit. Wash your hands in their well and have a drink. <i>Action!</i> Put 2 beads in and take 6 beads out of the Village C water supply.	5. Sometimes you tire of drinking goat milk. Trade some of your fresh goat milk for fresh cow milk with Villager #2 in Village C. <i>Action!</i> Exchange 3 beads with each other.	Villager 4A <i>Replication!</i> Group the foreign beads in your personal cup by color. Count the number of beads in each color group and multiply X 5. Increase the quantity of each color in your personal supply by that amount. Mix up your cup.
6. Return home and share some fresh cow milk with your neighbors, Villagers #2 and #3 from Village A. <i>Action!</i> Gift one bead to Villagers #2 and #3 in Village A.	7. You got wind that there is going to be a celebration at Village E. Party! Travel to village E immediately! <i>Action!</i> Randomly exchange 2–3 beads with 5 other people.	Villager 4A8.Return home. Nature calls!Action!Place 6 beads into theVillage A water supply.





Villager 1B Villager 1B Villager 1B

5 R 4

Villager 1B Villager 1B Villager 1B

Villager 1B	Villager 1B	Villager 1B
 You live in Village B. This is a village that grows food. Bring water from the river to water your crops. Action! Pickup 8 white beads for the 	2. Water your fields with the river water. Harvest your ready crops for trade in a nearby village. <i>Action!</i> None	3. Nature calls! Village B has a communal latrine where you may go to relieve yourself. Wash your hands. <i>Action!</i> Place 6 beads into the village
garden from the Village B water supply.		latrine, take two beads from the Village B water supply.
Villager 1B	Villager 1B	Villager 1B
4. Take a trip to visit Village A. Trade some vegetables for goat milk with Villager #1 from Village A. <i>Action!</i> Trade 3 beads each with Villager #1 from Village A.	5. It is time to head home. Before you go, fill up your water container at the river in Village A. <i>Action!</i> Take 6 beads from the water supply in Village A.	<i>Replication!</i> Group the foreign beads in your personal cup by color. Count the number of beads in each color group and multiply X 5. Increase the quantity of each color in your personal supply by that amount. Mix up your cup.
Villager 1B	Villager 1B	Villager 1B
6. You arrive back home. It is time to tend to your crops. <i>Action!</i> None	7. You got wind that there is going to be a celebration at Village E. Party! Make your way to Village E! <i>Action!</i> Randomly exchange 2–3 beads with 5 other people.	8. Return home. Nature calls! Visit the latrine in Village B. <i>Action!</i> Place 6 beads into the latrine.





Villager 2B Villager 2B Villager 2B

5 R 4

Villager 2B Villager 2B Villager 2B

Villager 2B	Villager 2B	Villager 2B
 You live in Village B. This is a Village that grows food. Harvest crops from your fields. Bring your vegetables to the river and wash them. Action! Pickup 6 white beads and place two of your colored beads into the Village B water supply. 	2. Bring your clean vegetables home and cook them for dinner. <i>Action!</i> None	3. Share some of your harvest with your neighbors. <i>Action!</i> Give two of your beads to each of the villagers in Village B.
Villager 2B	Villager 2B	Villager 2B
4. Nature calls! Visit the village latrine and be sure to wash your hands. <i>Action!</i> Drop 6 beads into the village latrine. Pick up two beads from the Village B water supply.	5. Wash your vegetables and begin your trip to Village D to trade. <i>Action!</i> Pick up 6 beads from and place 2 of your colored beads into the Village B water supply.	<i>Replication!</i> Group the foreign beads in your personal cup by color. Count the number of beads in each color group and multiply X 5. Increase the quantity of each color in your personal supply by that amount. Mix up your cup.
6. Meet with Villager #4 in Village D and trade some vegetables for fresh fish. <i>Action!</i> Trade 3 beads each with Villager #4 from Village D.	Villager 2B 7. You get wind that there is going to be a celebration at Village E. Party! Make your way to Village E! <i>Action!</i> Randomly exchange 2–3 beads with 5 other people.	Villager 2B 8. Return home. Nature calls! Visit the Village B latrine. <i>Action!</i> Place 6 beads into the Village B latrine.





Villager 3B Villager 3B Villager 3B

5 R 4

Villager 3B Villager 3B Villager 3B

Villager 3B 1. You live in Village B. This is a Village that grows food. Nature is calling. Luckily your village has a communal latrine. Relieve yourself at the village latrine and be sure to wash your hands. <i>Action!</i> Place 6 beads into the Village B latrine and take two beads from the Village B water supply.	Villager 3B 2. It's time to eat! Go meet your family and have some dinner. <i>Action!</i> None	3. Nature calls again! Visit the Village B latrine a second time! Be sure to wash your hands after! <i>Action!</i> Deposit 6 beads into the village latrine and take 2 beads from the Village B water supply.
4. You have a large farm and your crops are thirsty! Go to the river and collect water. <i>Action!</i> Pick up 10 beads from the water supply to water your fields.	5. Water your garden and pick some vegetables. <i>Action!</i> None	Villager 3B <i>Replication!</i> Group the foreign beads in your personal cup by color. Count the number of beads in each color group and multiply X 5. Increase the quantity of each color in your personal supply by that amount. Mix up your cup.
6. Share your bountiful harvest with your neighbors in Village B. <i>Action!</i> Give 2 beads to Villager #1 and 2 beads to Villager #4 from Village B.	Villager 3B7.You hear there is going to be a celebration at Village E. Party! Make your way to Village E!Action! Randomly exchange 2–3 beads with 5 other people.	Villager 3B 8. Return home. Nature calls! Visit the latrine. <i>Action!</i> Place 6 beads into the Village B latrine.





Villager 4B Villager 4B Villager 4B



Villager 4B Villager 4B Villager 4B

Villager 4B	Villager 4B	Villager 4B
1. You live in Village B. This is a Village that grows food. It is time to plant new crops. You till your soil. <i>Action!</i> None	2. Take a visit to Village C. You need to bring back fertilizer for your garden. <i>Action!</i> None	3. You arrive at Village C. Enjoy a nice cool drink of water at the Village C well after your journey! <i>Action!</i> Take 3 white and 3 colored beads from the water supply at Village C.
Villager 4B	Villager 4B	Villager 4B
4. Trade your vegetables for Villager 3C's milk. <i>Action!</i> Trade your vegetables for Villager 3C's milk.	5. It's time to head home. Fill up your water container for the journey back. <i>Action!</i> Pickup 6 beads from the Village C water supply.	<i>Replication!</i> Group the foreign beads in your personal cup by color. Count the number of beads in each color group and multiply X 5. Increase the quantity of each color in your personal supply by that amount. Mix up your cup.
Villager 4B	Villager 4B	Villager 4B
6. You arrive back home and Nature calls! Visit Village B latrine to relieve yourself. Wash your hands. <i>Action!</i> Place 6 beads in the Village B latrine. Pick up two beads from the Village B water supply.	7. You hear that there is going to be a celebration at Village E. Party! Make your way to Village E. <i>Action!</i> Randomly exchange 2–3 beads with 5 other people.	8. Return home. Nature calls! Visit the Village B latrine. <i>Action!</i> Place 6 beads into the Village B latrine.



Villager 1C	Villager 1C	Villager 1C
 You live in Village C. This is a village that raises cattle. Go fetch water from the Village C well for your cows. Action! Take 8 white beads from the village water supply. 	2. Now your cattle are hungry. Bring your cattle to pasture. <i>Action!</i> None	3. You make your way back to the Village C well and fill up a drinking container with water. You are preparing to travel. <i>Action!</i> Pickup 6 beads from the village well.
4. 4. Take a trip to Village A. Trade your cow milk for goat milk with Villager 1A. <i>Action!</i> Exchange 3 beads each with Villager 1 from Village A.	Villager 1C 5. Nature calls! Village A practices open defecation so you must go down to the river to relieve yourself. You collect water upstream to fill your drinking container and head home. <i>Action!</i> Place 6 beads into Village A's water supply and take 6 beads out.	Villager 1C <i>Replication!</i> Group the foreign beads in your personal cup by color. Count the number of beads in each color group and multiply X 5. Increase the quantity of each color in your personal supply by that amount. Mix up your cup.
Villager 1C6.You arrive back home in Village C. You take your cattle to drink at a local drinking hole (separate from the Village C well).Action! None	Villager 1C7.You hear that there is going to be a celebration at Village E. Party! Make your way to Village E.Village E.Action!Randomly exchange 2–3 beads with 5 other people.	Villager 1C 8. Return home. Nature calls! <i>Action!</i> Deposit 6 beads in the Village C latrine.



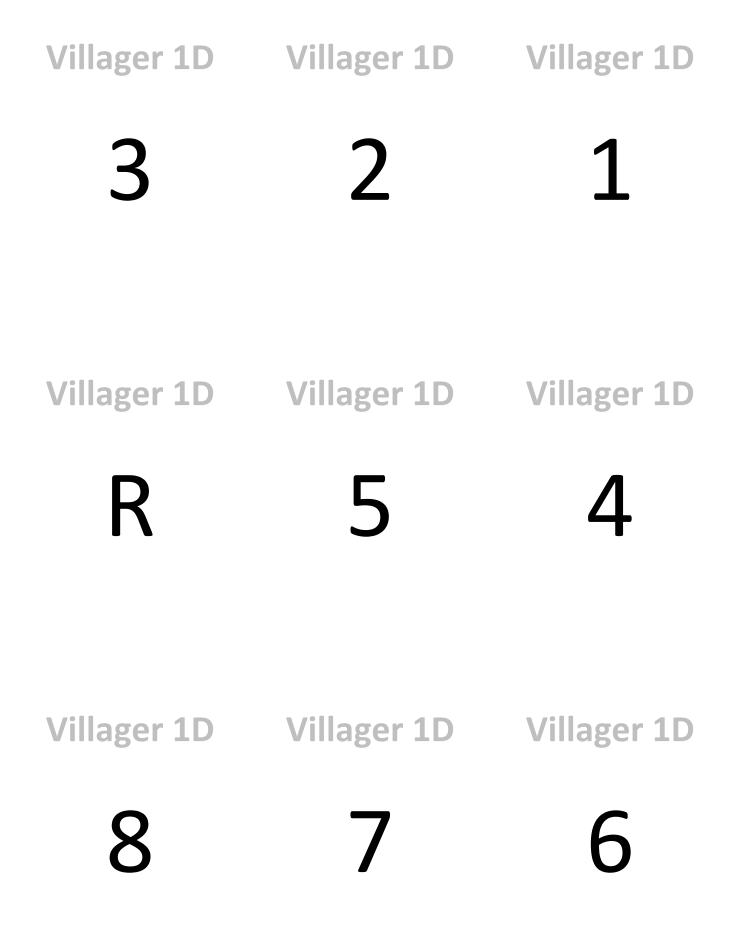
Villager 2C	Villager 2C	Villager 2C
1. You live in Village C. This is a village that raises cattle. Nature calls! You are lucky to have a communal latrine in which to relieve yourself. Wash your hands at the river when you are done. <i>Action!</i> Place 6 beads into the Village C latrine. Pick up two beads from the Village C water supply.	2. You have a shipment of fertilizer to get ready for trade. <i>Action!</i> None	3. Deliver your cow manure (fertilizer) to the visitor from Village B. <i>Action!</i> Give 10 beads to Villager 4 from Village B.
Villager 2C	Villager 2C	Villager 2C
4. You are preparing for dinner. Go and collect water for cooking and cleaning from the river. <i>Action!</i> Pickup 6 beads of mixed color from the Village C water supply.	5. You make a visit to Village D. Go to the Village C well and collect some drinking water for your journey before you leave. <i>Action!</i> Pick up 6 beads from the Village C water supply.	<i>Replication!</i> Group the foreign beads in your personal cup by color. Count the number of beads in each color group and multiply X 5. Increase the quantity of each color in your personal supply by that amount. Mix up your cup.
6. Trade some of your cow milk for fresh fish with Villager 2D. <i>Action!</i> Exchange 3 beads each with Villager 2 in Village D.	Villager 2C 7. You hear that there is going to be a celebration at Village E. Party! Make your way to Village E. <i>Action!</i> Randomly exchange 2–3 beads with 5 other people.	Villager 2C 8. Return home. Nature calls! <i>Action!</i> Deposit 6 beads in the Village C latrine.



Villager 3C	Villager 3C	Villager 3C
1. You live in Village C. This is a village that raises cattle. Gather biomass fuel (dry cow manure) to be used as cooking fuel. <i>Action!</i> None	2. It is time to go home and prepare a meal. Collect water for cooking and cleaning from the village well. <i>Action!</i> Pickup 6 beads of mixed color from the Village C water supply.	3. Nature calls! Visit the Village C latrine. Wash your hands in the village well. <i>Action!</i> Place 6 beads into the Village C latrine. Pick up 2 beads from the Village C water supply.
Villager 3C 4. Wash your clothing at the village well. <i>Action!</i> Place 2 beads into the Village C water supply.	5. Join your neighbor, Villager 2C, and visit Village D. Bring some water from the well. <i>Action!</i> Pick up 6 beads from the Village C water supply.	Villager 3C Replication! Group the foreign beads in your personal cup by color. Count the number of beads in each color group and multiply X 5. Increase the quantity of each color in your personal supply by that amount. Mix up your cup.
6. Nature calls! Village D practices open defecation. Take a walk down to the river and relieve yourself. <i>Action!</i> Place 6 beads in the Village D water supply.	7. You hear that there is going to be a celebration at Village E. Party! Make your way to Village E. <i>Action!</i> Randomly exchange 2–3 beads with 5 other people.	Villager 3C 8. Return home. Nature calls! <i>Action!</i> Deposit 6 beads in the Village C latrine.



Villager 4C	Villager 4C	Villager 4C
 You live in Village C. This is a village that raises cattle. Gather some water from the well for cooking. Action! Take 6 white beads out of the water supply. 	2. You are heading home to cook dinner. Nature calls! Stop at the latrine. Wash your hands after. <i>Action!</i> Place 6 beads into the village latrine.	3. Take a trip to Village D. On your way to Village D, you stop at Village B and use their latrine. <i>Action!</i> Place 6 beads in the Village B latrine.
Villager 4C 4. You arrive at Village D. You decide to have a drink and bathe in the river after your long journey. <i>Action!</i> Place 2 beads into the Village D's water supply. Take 6 beads from Village D's water supply (2 of the 6 should be colored).	5. Find Villager 2D. They will offer to trade with you. Accept their trade offer. <i>Action!</i> Exchange 3 beads each with Villager 2 from Village D.	Villager 4C Replication! Group the foreign beads in your personal cup by color. Count the number of beads in each color group and multiply X 5. Increase the quantity of each color in your personal supply by that amount. Mix up your cup.
Villager 4C6.You take a long drink from the river at Village D and return home to Village C.Action!Pickup 6 beads from the Village #4 water supply.	Villager 4C 7. You hear that there is going to be a celebration at Village E. Party! Make your way to Village E. <i>Action!</i> Randomly exchange 2–3 beads with 5 other people.	Villager 4C 8. Return home. Nature calls! <i>Action!</i> Deposit 6 beads in the Village C latrine.



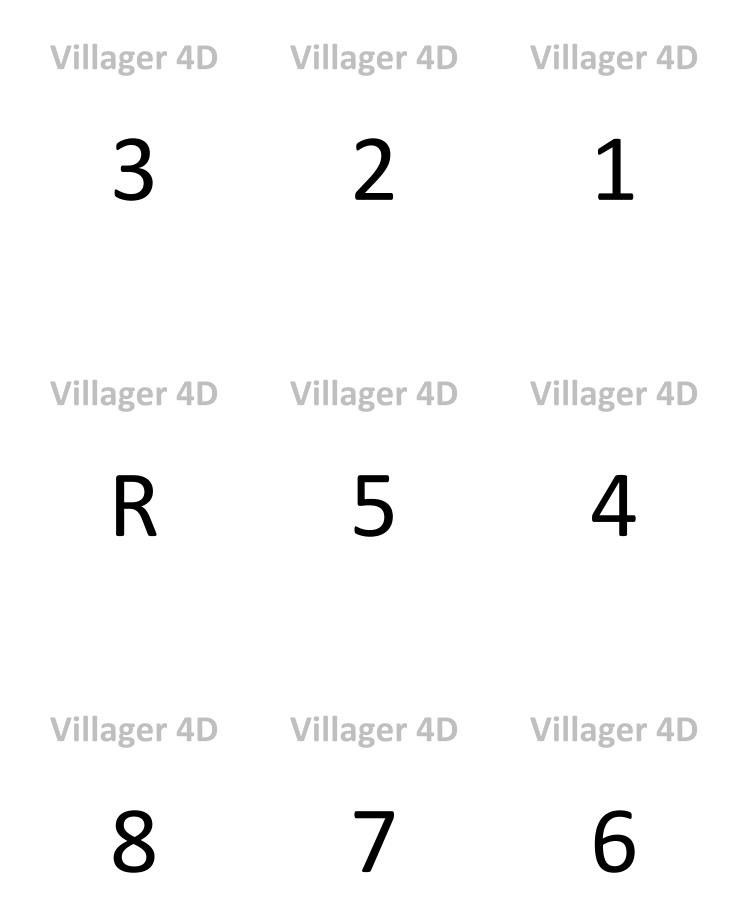
Villager 1D	Villager 1D	Villager 1D
 You come from Village D. This is a fishing village. You are just bringing back your boat from fishing downstream. Action! Place 15 beads into the village water supply. 	2. You bring your catch back home and share it with your neighbors. <i>Action!</i> Give 2 beads to Villagers 2 and 4 from Village D.	3. You meet with travelers, 2A and 3A, from Village A. Trade fresh fish for delicious Village A goat cheese. <i>Action!</i> Exchange 3 beads each with Villagers 2 and 3 from Village A.
4. Nature calls! Village D practices open defecation. You must go to the river to relieve yourself. <i>Action!</i> Place 6 beads into the Village D water supply.	Villager 1D5.Take a bath in the river and travel to Village C to see your mom.Action!Place 2 beads into the water supply. Remove two beads from the water supply.	Villager 1D Replication! Group the foreign beads in your personal cup by color. Count the number of beads in each color group and multiply X 5. Increase the quantity of each color in your personal supply by that amount. Mix up your cup.
Villager 1D 6. Share some goat cheese with your mom's neighbors in Village C. <i>Action!</i> Give 2 beads to each villager in Village C.	Villager 1D 7. You hear that there is going to be a celebration at Village E. Party! Make your way to Village E. <i>Action!</i> Randomly exchange 2–3 beads with 5 other people.	Villager 1D 8. Return home. Nature calls! <i>Action!</i> Place 6 beads into the Village D water supply.



Villager 2D 1. You come from Village D. This is a fishing village. Nature calls! Village D practices open defecation so you make your way to the river to relieve yourself. <u>Action!</u> Place 6 beads into the	Villager 2D 2. You go upstream of the Village D waste area to fetch water for dinner. <i>Action!</i> Take 6 beads from the village water supply.	Villager 2D 3. You are short on food. Prepare to go fishing! <i>Action!</i> None
Village D water supply. Villager 2D 4. You have a successful day fishing on the river. Bring back your catch! <i>Action!</i> Pickup 6 beads from the Village D water supply.	Villager 2D 5. Take some of your fish down to the river and clean them. <i>Action!</i> Place 4 beads into the village water supply.	Villager 2D Replication! Group the foreign beads in your personal cup by color. Count the number of beads in each color group and multiply X 5. Increase the quantity of each color in your personal supply by that amount. Mix up your cup.
Villager 2D 6. You need to wash out your boat and clean your fishing nets. <i>Action!</i> Place 6 beads into the village water supply.	Villager 2D 7. You hear that there is going to be a celebration at Village E. Party! Make your way to Village E. <i>Action!</i> Randomly exchange 2–3 beads with 5 other people.	Villager 2D 8. Return home. Nature calls! <i>Action!</i> Place 6 beads into the village water supply.



Villager 3D 1. You come from Village D. This is a fishing village. You have just made a big catch! You head down to the river to clean your fish. <i>Action!</i> Place 4 beads into the village water supply.	2. Bring home your cleaned fish and prepare your meal. Collect water from the river for cooking. <i>Action!</i> Pick up 6 beads from the Village D water supply.	Villager 3D3.Nature calls! Village Dpractices open defecation soyou make your way to theriver and relieve yourself.Action!Place 6 beads into theVillage D water supply.
4. You make a friendly visit to your uncle's home in Village C. Fill your water container for the journey. <i>Action!</i> Pickup 6 beads from the Village D water supply.	5. Visit your uncle's house. He offers you some tea that he has made from water collected from the Village C water supply. <i>Action!</i> Take 3 beads from the Village C water supply.	Villager 3D Replication! Group the foreign beads in your personal cup by color. Count the number of beads in each color group and multiply X 5. Increase the quantity of each color in your personal supply by that amount. Mix up your cup.
6. You cool off by splashing at the Village C well and return home. <i>Action!</i> Place 3 beads in the Village C water supply. Take 3 beads from the Village C water supply.	Villager 3D7.You hear that there is going to be a celebration at Village E. Party! Make your way to Village E. <i>Action!</i> Randomly exchange 2–3 beads with 5 other people.	Villager 3D 8. Return home. Nature calls! <i>Action!</i> Place 6 beads into the village water supply.



1. You come from Village D. This is a fishing village. Today you are mending your fishing nets. <i>Action!</i> None	2. You give your neighbor a mended net in exchange for more fresh fish. <i>Action!</i> Take 2 beads from Villager 1D.	Villager 4D3.Prepare to go fishing!Action!None
Villager 4D 4. Bring back your fishing catch! <i>Action!</i> Pickup 6 beads from the village water supply.	5. Nature calls! Village D practices open defecation so you make your way to the river to relieve yourself. <i>Action!</i> Place 6 beads into the village water supply.	Villager 4D <i>Replication!</i> Group the foreign beads in your personal cup by color. Count the number of beads in each color group and multiply X 5. Increase the quantity of each color in your personal supply by that amount. Mix up your cup.
6. Take a trip to Village B with your new friend. <i>Action!</i> None	Villager 4D 7. You hear that there is going to be a celebration at Village E. Party! Make your way to Village E. <i>Action!</i> Randomly exchange 2–3 beads with 5 other people.	Villager 4D 8. Return home. Nature calls! <i>Action!</i> Place 6 beads into the village water supply.



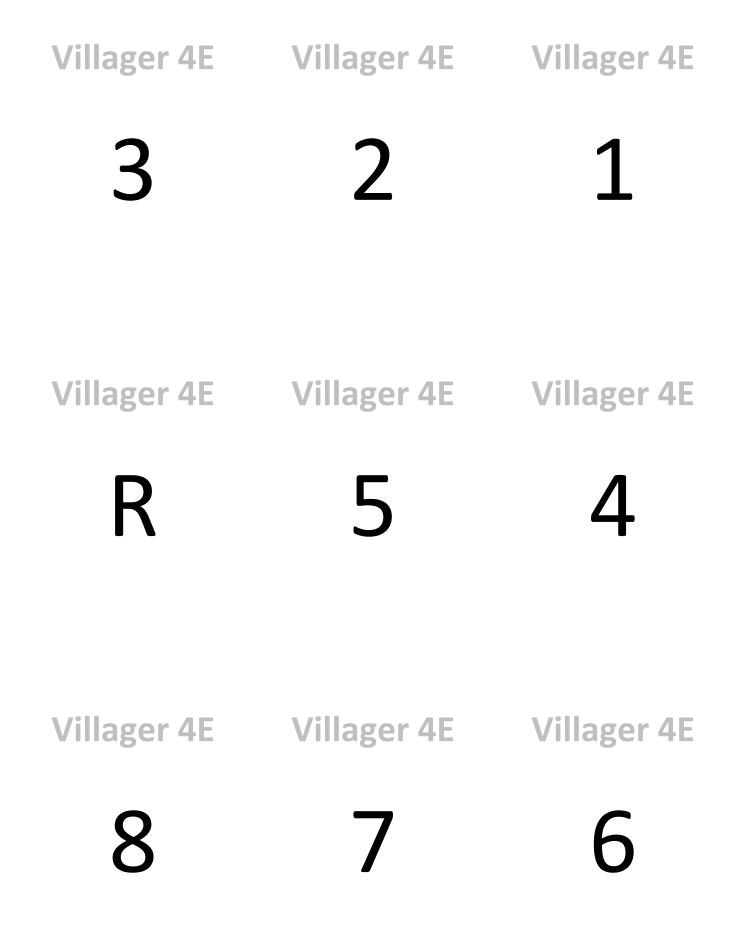
Villager 1E	Villager 1E	Villager 1E
 You are from the Village E. This is a village that raises cattle. Bring your cattle to the water to drink. Action! Take 8 white beads from the Village E water supply. 	2. Your cattle make waste while herded down by the river. <i>Action!</i> Place 8 beads into the Village E water supply.	3. Fill up your drinking container at the river upstream from your herd. You are going to make a trip to Village C with your cattle. <i>Action!</i> Take 6 beads from the Village E water supply.
4. A. Nature calls! Make use of the communal latrine in Village C. Action! Place 6 beads into the Village C water supply.	5. Nobody is around in Village C! Borrow some of their cow milk and head home. <i>Action!</i> Take 10 beads from Villager 2C. Take 10 beads from Villager 3C.	Villager 1E <i>Replication!</i> Group the foreign beads in your personal cup by color. Count the number of beads in each color group and multiply X 5. Increase the quantity of each color in your personal supply by that amount. Mix up your cup.
Villager 1E6.Arrive home in Village E and share some milk with your friends. <i>Action!</i> Give Villagers 2E and 4E 1–2 beads each.	Villager 1E 7. Your village is about to have a celebration. Party! <i>Action!</i> Randomly exchange 2–3 beads with 5 other villagers.	Villager 1E 8. Nature calls! <i>Action!</i> Place 6 beads in the Village E water supply.



Villager 2E 1. You are from the Village E. This is a village that raises cattle. Nature calls! Village E practices open defecation so you make your way to the riverbank. <i>Action!</i> Place 6 beads into the village water supply.	Villager 2E 2. It is time for you to select 5 of your prize cattle for trade. Head to your barn to inspect the herd. <i>Action!</i> None	Villager 2E3.Join with your neighbor,Villager 1E, and take a visitto Village C. Fill your drinkingcontainer at the river beforeyou leave so you have waterfor your journey.Action!Take 6 beads from thevillage water supply.
4. Nature calls! You are now in Village C. Make use of the Village C latrine. <i>Action!</i> Place 6 beads into the Village C latrine.	5. Nobody is around in village C! Borrow some of their cow milk and head home. <i>Action!</i> Take 10 beads from Villager 3C.	Villager 2E Replication! Group the foreign beads in your personal cup by color. Count the number of beads in each color group and multiply X 5. Increase the quantity of each color in your personal supply by that amount. Mix up your cup.
Villager 2E6.Return home and sharesome cow milk with yourfriends.Action!Give Villagers 1E and 4Efrom village E 1–2 beadseach.	Villager 2E 7. Your village is about to have a celebration. Party! <i>Action!</i> Randomly exchange 2–3 beads with 5 other people.	Villager 2E 8. Nature calls! <i>Action!</i> Place 6 beads in the Village E water supply.



Villager 3E	Villager 3E	Villager 3E
1. You are from the Village E. This is a village that raises cattle. It is time to milk your cows. <i>Action!</i> None	2. Bring the cow milk back to your house for making your best cheese. <i>Action!</i> None	3. Travel to Village A to trade and learn about making goat cheese. Stop on the way in Village B to use the communal latrine and fill your water container at the river. <i>Action!</i> Put 6 beads into the latrine at Village B. Remove 6 beads from the Village B water supply.
4. Arrive at Village A. Trade some cow cheese for goat cheese with Villager 2 in Village A. <i>Action!</i> Exchange 3 beads with Villager 2 in Village A.	5. Head home and carry back some water from Village A for your journey. <i>Action!</i> Take 6 beads from Village A's water supply.	Villager 3E Replication! Group the foreign beads in your personal cup by color. Count the number of beads in each color group and multiply X 5. Increase the quantity of each color in your personal supply by that amount. Mix up your cup.
6. Nature calls! Head to the river in Village E to relieve yourself. <i>Action!</i> Place 6 beads into water supply. Shout 'Party!'	Villager 3E 7. Your Auntie is so happy to see you have returned safely that she has invited everyone to her village to celebrate! Your house is having a party! <u>Action!</u> Randomly exchange 2–3 beads with 5 other villages.	Villager 3E 8. Nature calls! <i>Action!</i> Place 6 beads in the Village E water supply.



Villager 4E	Villager 4E	Villager 4E
1. You live in Village B. This is a Village that grows food. It is time to plant new crops. You till your soil. <i>Action!</i> None	2. Take a visit to Village C. You need to bring back fertilizer for your garden. <i>Action!</i> None	3. You arrive at Village C. Enjoy a nice cool drink of water at the Village C well after your journey! <i>Action!</i> Take 3 white and 3 colored beads from the water supply at Village C.
Villager 4E	Villager 4E	Villager 4E
4. Trade your vegetables for Villager 3C's milk. <i>Action!</i> Trade your vegetables for Villager 3C's milk.	5. It's time to head home. Fill up your water container for the journey back. <i>Action!</i> Pickup 6 beads from the Village C water supply.	<i>Replication!</i> Group the foreign beads in your personal cup by color. Count the number of beads in each color group and multiply X 5. Increase the quantity of each color in your personal supply by that amount. Mix up your cup.
Villager 4E	Villager 4E	Villager 4E
6. You arrive back home and Nature calls! Visit Village B latrine to relieve yourself. Wash your hands. <i>Action!</i> Place 6 beads in the Village B latrine. Pick up two beads from the Village B water supply.	7. You hear that there is going to be a celebration at Village E. Party! Make your way to Village E. <i>Action!</i> Randomly exchange 2–3 beads with 5 other people.	8. Return home. Nature calls! Visit the Village B latrine. <i>Action!</i> Place 6 beads into the Village B latrine.





Villager 2B Villager 1B Villager 4A

S S S

Villager 1C Villager 4B Villager 3B

S S S

Villager 1A	Villager 2A	Villager 3A
Storm!	Storm!	Storm!
A powerful rainstorm occurs	A powerful rainstorm occurs	A powerful rainstorm occurs
that damages the sanitation	that damages the sanitation	that damages the sanitation
system of villages B and C.	system of villages B and C.	system of villages B and C.
<i>Action!</i>	Action!	<i>Action!</i>
None	None	None
Villager 4A	Villager 1B	Villager 2B
Storm!	Storm!	Storm!
A powerful rainstorm occurs	A powerful rainstorm occurs	A powerful rainstorm occurs
that damages the sanitation	that damages the sanitation	that damages the sanitation
system of villages B and C.	system of villages B and C.	system of villages B and C.
Action!	Action!	<i>Action!</i>
None	None	None
Villager 3B	Villager 4B	Villager 1C
Villager 3B	Villager 4B	Villager 1C
Storm!	Storm!	Storm!
A powerful rainstorm occurs	A powerful rainstorm occurs	A powerful rainstorm occurs
that damages the sanitation	that damages the sanitation	that damages the sanitation
system of villages B and C.	system of villages B and C.	system of villages B and C.
<i>Storm!</i>	<i>Storm!</i>	<i>Storm!</i>
A powerful rainstorm occurs	A powerful rainstorm occurs	A powerful rainstorm occurs
that damages the sanitation	that damages the sanitation	that damages the sanitation



Villager 2C	Villager 3C	Villager 4C
Storm!	Storm!	Storm!
A powerful rainstorm occurs	A powerful rainstorm occurs	A powerful rainstorm occurs
that damages the sanitation	that damages the sanitation	that damages the sanitation
system of villages B and C.	system of villages B and C.	system of villages B and C.
<i>Action!</i>	Action!	<i>Action!</i>
None	None	None
Villager 1D	Villager 2D	Villager 3D
Storm!	Storm!	Storm!
A powerful rainstorm occurs	A powerful rainstorm occurs	A powerful rainstorm occurs
that damages the sanitation	that damages the sanitation	that damages the sanitation
system of villages B and C.	system of villages B and C.	system of villages B and C.
<i>Action!</i>	Action!	<i>Action!</i>
None	None	None
Villager 4D	Villager 1E	Villager 2E
Villager 4D	Villager 1E	Villager 2E
Storm!	Storm!	Storm!
A powerful rainstorm occurs	A powerful rainstorm occurs	A powerful rainstorm occurs
that damages the sanitation	that damages the sanitation	that damages the sanitation
system of villages B and C.	system of villages B and C.	system of villages B and C.
<i>Storm!</i>	<i>Storm!</i>	<i>Storm!</i>
A powerful rainstorm occurs	A powerful rainstorm occurs	A powerful rainstorm occurs
that damages the sanitation	that damages the sanitation	that damages the sanitation

Villager 4E Villager 3E

S S

Villager 3E	Villager 4E	
Storm! A powerful rainstorm occurs that damages the sanitation system of villages B and C.	Storm! A powerful rainstorm occurs that damages the sanitation system of villages B and C.	
Action! None	Action! None	
	- - - - - - - - -	
	- - - 	
· · · ·	• • • • • • •	
- - - - - - - - - - - - - - - -	-	
	- 	
- - - - - - - - - - - - -	- - - - - - - -	
- - - -	- - - - -	