irus and the Whale

Exploring Evolution in Creatures Small and Large

irus and the Whale

Exploring Evolution in Creatures Small and Large

Judy Diamond, Editor

With Carl Zimmer, Linda Allison, E. Margaret Evans, and Sarah Disbrow





Claire Reinburg, Director Judy Cusick, Senior Editor J. Andrew Cocke, Associate Editor Betty Smith, Associate Editor Robin Allan, Book Acquisitions Coordinator

PRINTING AND PRODUCTION, Catherine Lorrain-Hale, Director Nguyet Tran, Assistant Production Manager Jack Parker, Desktop Publishing Specialist

Linda Olliver, Cover and Interior Design Angie Fox, Cover Illustration

NATIONAL SCIENCE TEACHERS ASSOCIATION Gerald F. Wheeler, Executive Director David Beacom, Publisher

Copyright © 2006 by the National Science Teachers Association. All rights reserved. Printed in the United States of America.

08 07 06 4 3 2 1

Library of Congress Cataloging-in-Publication Data

Virus and the whale : exploring evolution in creatures small and large / Judy Diamond, editor ; with Carl Zimmer ... [et al.].

p. cm. Includes bibliographical references. ISBN 0-87355-263-6 1. Evolution (Biology)--Study and teaching (Middle school) 2. Evolution (Biology)--Study and teaching (Middle school)--Activity programs. I. Diamond, Judy. II. Zimmer, Carl, 1966-

QH362.V57 2006 576.8071'2--dc22

2005024464

NSTA is committed to publishing quality materials that promote the best in inquiry-based science education. However, conditions of actual use may vary and the safety procedures and practices described in this book are intended to serve only as a guide. Additional precautionary measures may be required. NSTA and the author(s) do not warrant or represent that the procedure and practices in this book meet any safety code or standard or federal, state, or local regulations. NSTA and the author(s) disclaim any liability for personal injury or damage to property arising out of or relating to the use of this book including any recommendations, instructions, or materials contained therein.

Permission is granted in advance for photocopying brief excerpts for one-time use in a classroom or workshop. Requests involving electronic reproduction should be directed to Permissions/NSTA Press, 1840 Wilson Blvd., Arlington, VA 22201-3000; fax 703-526-9754. Permissions requests for coursepacks, textbooks, and other commercial uses should be directed to Copyright Clearance Center, 222 Rosewood Dr., Danvers, MA 01923; fax 978-646-8600; www.copyright.com.

Contents

	Preface and Acknowledgmentsvii by Judy Diamond, editor
	Introductionxi by Eugenie C. Scott
	How to Use This Bookxv by Judy Diamond
1	apter 1 Making Sense of Evolution
]	apter 2 Evolution in Seven Organisms13 by Carl Zimmer
-	apter 3 Teaching and Learning About Evolution25 <i>by E. Margaret Evans</i>

Exploring Evolution Activities

by Linda Allison & Sarah Disbrow

species evolved.

Introduction for Kids41
Activity 1 HIV: Evolving Menace
Activity 2 Diatoms: One-Celled Wonders

Activity 3 Ants & Co.: Tiny Farms
Activity 4 Hawaiian Flies: Song & Dance Success
Activity 5 Galápagos Finches: Famous Beaks
Activity 6 Humans & Chimps: All in the Family147 Compare the DNA of humans and chimpanzees to learn how closely related we are.
Activity 7 Whales: Walking Into the Past
Glossary185
Resources193
About the Authors195
Index

Preface

Judy Diamond Director Explore Evolution project

or the past two decades, my family and I have conducted field research on the behavior and evolution of two species of parrots from New Zealand (Diamond and Bond 1999). Over the years, we compared and contrasted the behavior of these closely related species to see where common patterns reinforced common ancestry, or where different patterns suggested adaptations to diverse environments.

As young field researchers, my children understood that evolution was part of how our family viewed the natural world. However, each time they returned from the field to their classrooms in Lincoln, Nebraska, they encountered strong denials of our ideas. Many of their classmates dismissed any possibility that evolutionary ideas were correct or relevant. Our children often asked us how we, as parents, could be so sure that our ideas were right, and how so many other children and their parents could be so wrong.

The Explore Evolution project started as a way to help young people and adults gain some of the experience of what it is like to study evolution as a scientist. Most biological scientists view the world from an evolutionary perspective. The geneticist Theodosius Dobzhansky said in 1964, "Nothing in biology makes sense except in the light of evolution." This is as true today as it was 40 years ago (Dobzhansky 1964).

In biology, thinking like a scientist is, in large part, thinking about evolution. As educators, our task is to help young people feel what it means to view the world from a scientific and evolutionary perspective. This book invites you to engage youth in activities that are based on current research projects that have had a major influence on how scientists today think about evolution.

Designed to be used with middle-schoolage youth, the activities in this book work in almost any setting, they are youth-centered, and they are designed to encourage social interaction. Each of the seven activities incorporates concepts of inquiry-based learning and the 4-H Youth Development experiential learning model. Along with the activities, the book provides many resources for teachers and youth leaders. The first section presents an overview of what you need to know about how to use this book with kids. It includes learning outcomes for each activity tied to the National Science Education Standards, assessment questions, and materials needed. The first chapter, by Carl Zimmer, gives an introduction to evolution for those who want for more background on the topic. The second chapter, also by Carl

Zimmer, gives background information on the evolution of each of the seven organisms that are investigated in this book. The third chapter, by Margaret Evans, helps introduce teachers and youth leaders to common ways that children and adults think and learn about evolution.

This book is a product of the Explore Evolution project, a partnership forged between science museums and 4-H organizations in the Midwest to bring current research on evolution to middle school youth, educators, and the general public. Our museum partners include the Exhibit Museum of Natural History of the University of Michigan, the Kansas Museum and Biodiversity Center at the University of Kansas, the Sam Noble Oklahoma Museum of Natural History at the University of Oklahoma, the Texas Memorial Museum at the University of Texas at Austin, the University of Nebraska State Museum and the Science Museum of Minnesota. Our 4-H partners are the statewide 4-H Youth Development programs in Iowa, Minnesota, Nebraska, Texas, and Wyoming. The Explore Evolution project has produced new permanent exhibit galleries for the partner museums. This book is designed in parallel with the galleries—to be used independently or in conjunction with the exhibits. The exhibits and the book focus on the same seven current and influential evolutionary research projects.

The central theme of Explore Evolution is to show common patterns and principles in the evolution of organisms ranging in size from viruses to whales. The secondary theme is to show how scientific research uncovers new ideas about how the natural world operates, and how these ideas are continuously modified by new research. Overall, we emphasize that evolution is the central unifying principle for a scientific understanding of the natural world. The book provides durable, hands-on and easyto-use activities to bring investigations about evolution to youth in any of the settings where they can do science with their peers.

Acknowledgments

This book represents a huge effort on the part of many people. Foremost, we are indebted to the scientists who provided us with the fascinating research projects that are the subject of this book, and who also worked with us wholeheartedly throughout this enormous undertaking. For this, we thank Cameron R. Currie, University of Wisconsin; Sherilyn C. Fritz, University of Nebraska-Lincoln; Philip D. Gingerich, University of Michigan; B. Rosemary and Peter R. Grant, Princeton University; Henrik Kaessmann, University of Lausanne, Switzerland; Kenneth Y. Kaneshiro, University of Hawaii at Manoa; Svante Pääbo, Max Planck Institute for Evolutionary Anthropology; Edward C. Theriot, University of Texas at Austin; and Charles Wood, University of Nebraska-Lincoln.

We also recognize the support given to us by the museums that participated as partners in the Explore Evolution project. For their commitment to the project, we acknowledge and thank museum directors Ellen J. Censky of the Sam Noble Oklahoma Museum of Natural History at the University of Oklahoma, Priscilla Grew of the University of Nebraska State Museum, Amy Harris of the Exhibit Museum of Natural History at the University of Michigan, Eric Jolly of the Science Museum of Minnesota, Leonard Krishtalka of the Natural History Museum and Biodiversity Research Center at the University of Kansas, and Edward Theriot of the Texas Memorial Museum at the University of Texas at Austin.

Many museum staff members played significant roles in making this book possible. Foremost, we thank Angie Fox for her outstanding illustrations, which appear throughout in the book and the exhibit, and for her help in producing the book graphics. We also thank Katrina Hase, Rob Sharot, Roger Barrett, Paul Martin, David Chittenden, and many others from the staff of the Science Museum of Minnesota who played a central role in developing the exhibit galleries. Debra Meier, Joel Nielson, and Ron Pike (Nebraska), John Klausmeyer (Michigan), Brad Kemp and Bruce Sherling (Kansas), and John Maisano (Texas) contributed valuable expertise to the project and assisted in the development of exhibits and in the overall organization of the Explore Evolution project.

Several individuals deserve special mention for the assistance they provided to the project. We greatly appreciate the advice of John West for his critical help in the virology activity and exhibits. We also thank Lisa Diamond of the Stanford Genome Technology Center for her valuable help in developing the human-chimp gene comparison graphic. Finally, we thank Judy Scotchmoor of the University of California Museum of Paleontology for her unfailing support and many useful suggestions.

We are also indebted to the efforts of many individuals whose work greatly enhanced the quality and usefulness of this book. The Explore Evolution Nebraska outreach team, coordinated by Kathy French, and assisted by Cindy Loope, Eileen Cunningham, Estella Wolf, and Ann Cusick, trial tested the book with middle school children at several stages of its development and gave us much valuable advice. We also thank the 38 middle school kids who participated in the trial testing and gave us such valuable feedback.

The Explore Evolution evaluation team, coordinated by Amy Spiegel, Wendy Gram, and Margaret Evans, and assisted by Deborah Kay, Cindy Loope, Brandy Frazier, Sarah Cover, and Medha Tare, provided valuable feedback and guidance throughout the development of the book and exhibit. Many 4-H leaders and museum educators have advised us throughout the course of this project and have played an important role in disseminating this project to youth leaders, teachers, and children. We thank all of them, and, in particular, Bradley Barker, Elizabeth Birnstihl, Stephen Carlson, Catherine Denison, Dianne Folkerth, Gene Gade, Lilliane Goeders, Teresa MacDonald, Robert Meduna, and Jay Staker.

We owe a special thanks to our partners and children, Alan, Benjamin, and Rachel; David, Anna, and Vanessa; Gus Buchtel; and William Wells, for supporting us during this project.

For guiding the project through the many stages from manuscript to publication, our thanks go to our editor Claire Reinburg, project editor Andrew Cocke, graphic designer Linda Olliver, and production director Catherine Lorrain-Hale at the NSTA Press.

Finally, we would like to thank the Informal Science Education program of the National Science Foundation (NSF). This material is based upon work supported by the NSF under Grant No. 0229294. Any opinions, findings, and conclusions or recommendations expressed in this material are those of the authors and do not necessarily reflect the views of NSF.

Preface

References

- Diamond, J., and A. Bond. 1999. *Kea, bird of paradox: The evolution and behavior of a New Zealand parrot.* Berkeley: University of California Press.
- Dobzhansky, T. 1964. Biology, molecular and organismic. *American Zoologist* 4: 449.

Introduction

Eugenie C. Scott Executive Director National Center for Science Education, Inc.

few years ago a publishing house editor told me I should write a book about my one-of-a-kind job as executive director of the National Center for Science Education (NCSE). NCSE defends the teaching of evolution in the public schools and opposes the teaching of religious views as science. I get to do a lot of public speaking and writing about the creationism/evolution controversy, and some radio and television work, which is fun. Mostly I work with my colleagues to advise people around the country on what to do when the issue of teaching evolution becomes controversial in a community or state. She said I should title the book, "Evangelist for Evolution."

I blanched.

What came to mind was an exchange with Duane Gish, debater extraordinaire of the Institute for Creation Research, on a radio call-in show. Duane said (as he had said many times before) "evolution is just as religious as creationism." I was sufficiently exasperated at yet again hearing this old saw to snap, "If evolution is a religion, it's a damned uninspiring one." And indeed, even though the scientific establishment concurs that living things are related through common ancestry, and even though university science libraries are laden with books and journals matter-of-factly discussing evolution, this central scientific idea does not inspire people to defend it with any where near the zeal of people attacking it. (We are especially aware of this when we compare the, ahem, finances of NCSE to that of the several major creationist organizations!)

Well, I didn't write Evangelist for Evolution-I wrote a different book (Scott 2004). Yet I think maybe someday I will, though not because evolution is a religion. Evolution is not a religion. I repeat. Evolution is not a religion. There is no "church of Darwin," evolutionists do not have rituals (not even a secret handshake), and no one is going to get salvation from "believing" in natural selection (or rejecting it). (If you don't know what natural selection is, hang in there; you'll read about it later in this book.) But religion is why evolution is viewed as controversial by so many Americans. A Gallup poll found that even though only 5% of scientists agreed with the statement "Humans were created by God in their present form about 10,000 years ago," 47% of the general public agreed (Witham 1997). I believe that the reason for the large percentage of rejection of evolution in the United States (though interestingly, not in other developed countries) is that people confuse evolution with atheism: they believe that they have to

choose between evolution and God, between science and religion.

Unfortunately, Americans are not only illiterate in science, they are theological illiterates as well. Most are unaware that although some religious traditions (such as biblical literalism) are incompatible with evolution, literalism is not the dominant tradition in either Christianity or Judaism, the two largest faiths in the United States. Catholic parochial schools routinely teach evolution; Catholic and mainstream Protestant theologies reflect varieties of "theistic evolution:" that God created through the process of evolution. They do not believe in Genesis literalist special creationism, which is that God created everything all at one time, in its present form (and usually only about 10,000 years ago or less). Alas, there are many Catholics and mainstream Protestants who don't know their denomination's theology! But as an educator, you will need to deal with these misunderstandings. If a visitor says to you, "I'm a creationist" you might want to ask, "What kind?" because to many people the word creationist means that God created, on which all Christians, Jews and Muslims agree. Identifying as a creationist doesn't necessarily identify one as a special creationist: Someone describing him or herself as a creationist might be a theistic evolutionist. Pope John Paul, for example, was one of these creationists (he believed God created) who also accepted evolution. The confusion of terminology about who is a creationist only adds to other confusions about evolution and religion, but at least it is fairly easy to clear up.

The tough issues, though, go beyond definitions and concern God's involvement in creation. Is God guiding evolution? Is there a goal to evolution? Is there an ultimate purpose to the universe? If there are answers to these questions, they won't come from science, but from theology. Because science explains using only natural cause, it can't be used to test supernatural explanations. Obviously, an omnipotent power can create any way it wants, including all at once, or gradually through evolution-or create all at once and make it look like evolution happened. Any explanation is compatible with an omnipotent Creator, so therefore creationist claims cannot be tested. If a statement can't be tested against the natural world, it isn't a scientific statement. Using science, one cannot say whether God did or did not create, nor can the methods of science offer guidance about whether God is the ultimate cause of everything. Science is a limited way of knowing, limited to explaining only the natural world, and restricted to natural causes.

But as the philosopher once said, "To say nothing of God is not to say that God is nothing." If science explains things without mentioning God, that doesn't mean that science is saying, "God had nothing to do with it." It's funny: No one accuses science of ignoring God when we try to explain cell division. If a scientist says, "Enzyme X causes the cell to begin to divide, and enzyme Y causes spindle fibers to form, and enzyme Z causes the chromosomes to line up in the middle," no one castigates him/her for not mentioning "because God wanted the chromosomes to line up in the middle." We don't expect scientists to bring up God while explaining cell division—so why do some people get upset when we don't bring up God when talking about evolution? But people do get upset, and you will need to help them understand why such explanations are outside of science, and that indeed-unless they are special creationists-science is not challenging

their religious views. Indeed, to say nothing of God is not to say that God is nothing.

What science *can* tell us, however, is that the evidence is overwhelming that species have a genealogical relationship, and that the pattern of evolution seen through the fossil record does not appear to be heading toward any particular goal. In the Miocene, we see a variety of horse adaptations: some browsers, some grazers, some with three toes, and some with one toe. Viewing those different adaptations used by horses 20 million years ago doesn't allow us to predict that one million years ago in the Pleistocene, only one-toed grazers would be left. Did God intend that Equus (the genus that includes the modern horse) would be the "winner" in the evolutionary game? Science can't say. Out of all the ape species of the Pliocene, did God intend a bipedal one with an opposable thumb to eventually give rise to Homo sapiens? Science can't say. These are theological questions, not scientific ones. Science describes what happened, when, and where; only philosophy and religion can speculate as to the ultimate meaning or ultimate cause of what happened.

This means religious individuals are free to hold most beliefs about God's involvement with evolution if they choose; there is nothing in the scientific understanding of evolution that prohibits someone from believing that God is the ultimate cause of everything in the universe, or even that God could be guiding evolutionary events. But it is not possible to verify such statements through science.

As you read the following book, I think you will agree that evolution is an exciting scientific idea. Students should know about it, for the sheer intellectual joy of the experience. I remember when I was in high school, my biology teacher, a kindly old gray-haired man named Mr. Rasmussen, did not teach us evolution, and I don't recall it being in the textbook. One day after school a friend and I were talking to him and one of us asked him about why there were so many different kinds of animals. He said, "Well, some people believe that some animals are better able to live in an environment than others, and they have more offspring and that kind comes to dominate in that environment, and the population gradually becomes different through time."

My head reeled. This was such a wonderful, simple explanation, and it made so much sense (it is the essence of Darwinian natural selection, a prime mechanism of evolution). I remember becoming terribly excited, and brimming over with questions. I wanted to know everything—did this explain why we no longer had dinosaurs around? Did people change like this? Before I could say anything, though, Mr. Rasmussen quickly added, "Of course, some people think that God created all the animals like they look today."

I hesitated. It sounded like I was being given the choice between science and religion, and I didn't want to sound like I was being antireligious. But so many questions wanted to tumble out! But Mr. Rasmussen held a finger to his lips, conspiratorially, and said, "Shhhhhhh," as he eased us out of the classroom and closed the door.

That was the end of my evolution instruction until college, and even today, more than 40 years later, many students are similarly denied the excitement of learning this simple but elegant theory. I hope you, as teachers, youth leaders, or museum curators, can help people begin to appreciate evolution, and how it helps us make sense of so much of the living world. It is an important job and a very worth-

Introduction

while one—and it will be made enjoyable by the activities you will be leading the children through.

Because even though evolution is not a religion, it is sorely in need of someone to tell people about it. At NCSE, we try to help people understand evolution—why they need not be afraid of it, and why their kids should be taught it in school. You also have the opportunity to help students and others to understand this quite astonishing idea that explains so much about nature. You don't have to be an evangelist for evolution, but you can certainly open up what for many people will be a new area of knowledge which is likely to lead to some profound understandings of living things.

I wish you success—and the enjoyment of sharing exciting scientific ideas!

References

Scott, E. 2004. *Creationism vs. evolution: An introduction.* Westport, CT: Greenwood.

Witham, Larry. 1997. Many scientists see God's hand in evolution. *Washington Times*, April 11, 1997, A8.

Activity **Z**

DIATOMS: One-Celled Wonders

Diatoms (DIE-a-toms) are one of the most important things you never knew about. They are everywhere there is water. A drop of lake water is packed with them. You probably swallow millions every time you go swimming. These tiny, one-celled life forms populate the world's ponds, rivers, and oceans (and anywhere else that's the least bit wet). They spend their invisible lives quietly using sunlight to turn carbon dioxide and water into food and oxygen. Diatoms are the basis of the food chain, and they produce much of the oxygen you breathe.

Dead or alive, diatoms are important. Their skeletons are made from a substance called silica, which is the main ingredient in glass. When diatoms die, their dead bodies pile up by the trillions on the floor of oceans and lakes, forming a chalky mud. This plentiful mud is used as a water filter, an insecticide, and even as an ingredient in some toothpaste.

More important still, dead diatoms fossilize (become preserved) over time. The fossil record can tell us many things about Earth's past, and diatoms are especially good record keepers. First, their fossils are plentiful. A dollop of mud the size of an ice cube may contain as many as 50 million well-preserved diatoms. Second, there are many different kinds of diatoms. No one knows the exact number, but scientists estimate a quarter of a million species, each one preserving a unique record of the past. And third, diatoms are so sensitive to changes in temperature and moisture that the presence or absence of a particular species can tell us a great many things about the environment. From the rise and fall of different diatom populations, we can learn

about changes in past climates, which in turn can give us more clues about the world that plants and animals occupied in the past.

This is where four scientists, a famous lake, and a mysterious diatom enter our story. Brian Shero, a professor at a small New York college, was studying diatoms in Yellowstone Lake when he found a diatom he had never seen before. He sent it to a diatom expert, Edward Theriot, to identify. Ed's life goal has been to learn everything he can about diatoms. He was surprised and excited to discover a diatom he didn't know. It was a species that was brand new to science, and more amazing still, there was no record of it living anywhere else on Earth. In honor of its hometown lake, the new diatom was named *Stephanodiscus yellowstonensis* (Steff-ah-no-DISK-us yellowstone-EN-sis), which means crowned disk of Yellowstone.

Ed was curious about the origins of the mysterious diatom. How and when did it appear in Yellowstone Lake? Did it arise from some other diatom species already there? To find out answers to these questions, Ed and a team of scientists searched for fossil diatoms in mud samples from the bottom of the lake. Yellowstone Lake was formed after the last Ice Age, around 14,000 years ago. Ever since then diatoms have lived and died in the lake. Their sinking skeletons have built up fossil deposits dozens of feet thick, creating a unique time line for scientists to study.

The name of the diatom Stephanodiscus yellowstonensis means "crown disk of Yellowstone." UNSM Angie Fox illustration

Yellowstone Lake is located in Yellowstone Park. SMM Lonnie Broden illustration



Yellowstone L



Yellowstone Lake in Yellowstone National Park contains a species of diatom that is found nowhere else. Photo courtesy Joe Sawyer

Scientists take a core sample from beneath Yellowstone Lake. Photo courtesy Edward Theriot

To actually see the fossil deposits is difficult work. The scientists drove a tube a few inches wide and as long as a telephone pole down through hundreds of feet of water and lake-bottom sediments. Sediments in a lake settle gently year by year, forming undisturbed layers often as distinct as the layers of a birthday cake. When the long tube was pulled up, it revealed layers of mud in clear stripes. Each stripe represented a year of diatoms. "We can look in there and find the sediment from 11,298 years ago, in the summer," Ed says. The core sample covered the entire geological history of the lake, from its birth 14,000 years ago to the present.

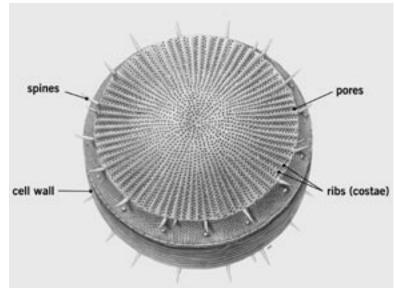
What Ed found in the core sample blew him away. By identifying and counting diatoms sample by sample, he could see evolution in action. When Yellowstone Lake first formed, a diatom lived there called *Stephanodiscus niagarae* (Ny-ah-gary), the Niagara diatom. There was no sign yet of *S. yellowstonensis*, the Yellowstone diatom. Over



the next 4,000 years, some Niagara diatoms began to change, resembling *S. yellowstonensis* more and more. "We can watch, literally watch, as these diatoms go from one species to another," Ed exclaimed. In the core sample, the scientists were able to find The diatom *Stephanodiscus yellowstonensis* (right) has about five ribs between each spine. Counting the ratio of spines to ribs is the way diatom experts tell this species from similar ones. UNSM Angie Fox illustration

Edward Theriot (below) is a diatom scientist at the University of Texas at Austin. Photo courtesy Marsha Miller

Sheri Fritz (bottom) studies how climate change influences the evolution of diatoms. Photo courtesy Tom Simons University of Nebraska-Lincoln.








a diatom that had some parts that looked like the Yellowstone diatom and some parts that looked like the Niagara diatom. When a form shares features with two different species, it is sometimes called a "transitional form." Not only did the core sample show that a new species had evolved, but it also proved to be the fastest evolution so fully demonstrated in the fossil record.

But how did it happen? Ed wondered what else was changing while the diatom was developing new features. He teamed up with Sherilyn Fritz, a geologist who studies how lakes change through time. Sheri looked at the amount of volcanic ash in the layers and at other fossils. She sent mud to her colleague Cathy Whitlock to look for pollen, the tiny grains that flowering plants produce. Like diatoms, pollen grains fossilize, and they are helpful in tracking changes in plant life, temperature, and rainfall.

Ed and Sheri then analyzed the data and came up with an interesting theory about the mysterious appearance of the Yellowstone diatom. In this activity you will have a chance to explore the world of diatoms, meet the new diatom, *S. yellowstonensis*, learn how to make a core sample, check out Ed and Sheri's data, and see if there is a connection between diatoms and climate change.



PART ONE Meet the diatoms

Diatoms are dazzlingly beautiful little organisms that live in

oceans, lakes, rivers, and puddles. . . just about everywhere you find water. Explore the tiny world of diatoms with a deck of diatom cards.

Work in small groups or with a partner

Each team will need:

- Diatom Fact Cards 1–3 (cut, fold, and tape 12 diatom cards)
- sheet of paper
- tape
- scissors

1 Sizing Up Diatoms

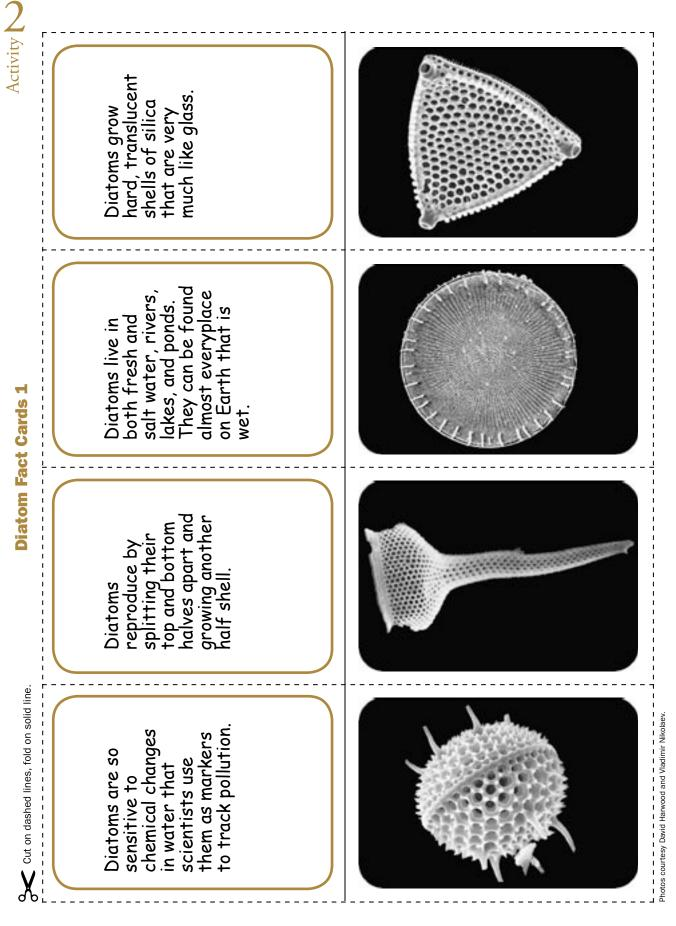
Look at the diatom pictures on the cards. Diatoms come in many sizes. So if diatoms are everywhere, why haven't you ever seen one? Because they are small. How small?

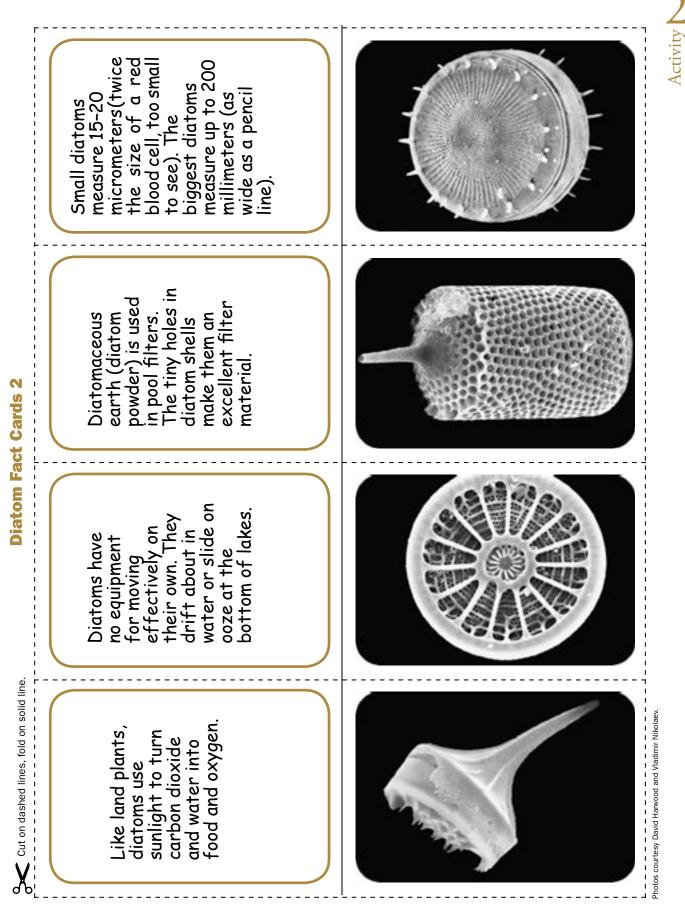
Look at this circle: o. Guess how many diatoms it would take to fill in the circle. (The answer is on the last page of this activity).

2 Discovering Diatom Shapes

Explore how beautiful diatoms are to behold.

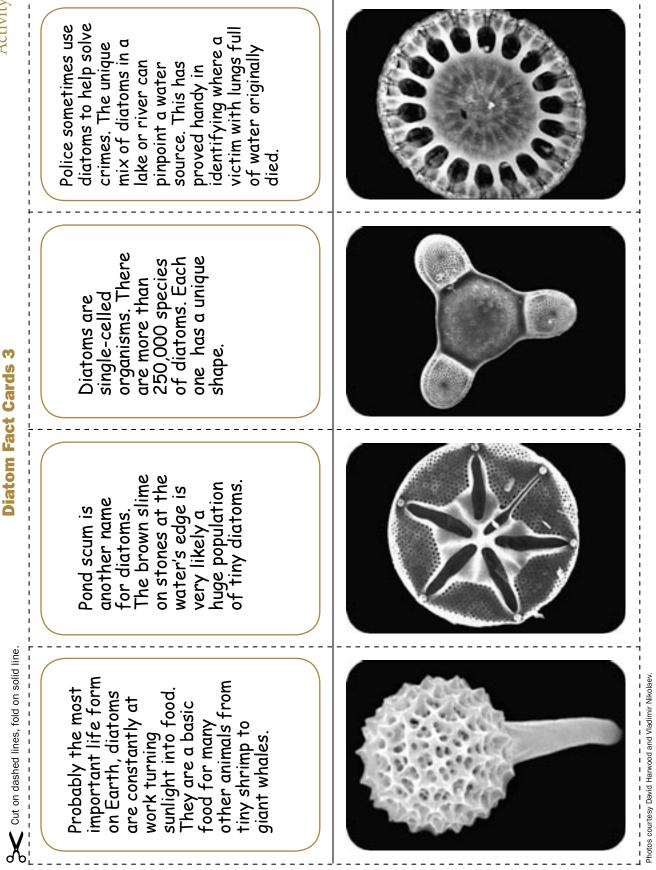
- a Sort the diatom cards into groups or families in a way that makes sense to you. As you sort the cards, don't forget to read the general diatom facts on the back of the cards.
- **b** What feature or features did your group use to sort?
- c Share your sorting with the other groups. Did every group sort the same?





71





3 Fascinating Facts


Recall your favorite diatom fact. Write it in the form of a question. Use your question to quiz the rest of the group.


4 Who's Closely Related?

Choose two diatoms that you think are most closely related. Tape them in the boxes below. Why do you think they are closely related?

Discovering Diatom Shapes

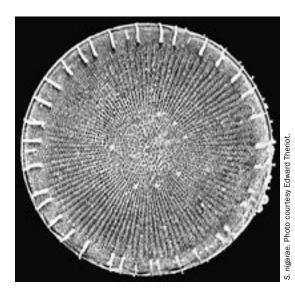
Tape your card choices here

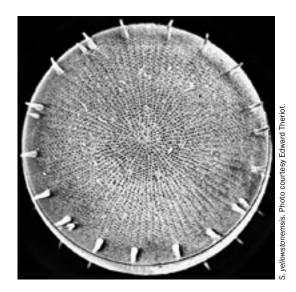




5 Diatom I.D.


The new diatom that Ed and Sheri studied was named *Stephanodiscus yellowstonensis* after the lake it was found in. It is very similar to another species, *Stephanodiscus niagarae*, which is found in neighboring lakes, but not in Yellowstone Lake. Both diatoms can be identified on these scanning electron microscope (SEM) images by their round shape like a bicycle wheel with many thin ridges or "ribs" radiating out from the center.





6 Consider This

Look at the drawings of the two species of diatom shown below.



How do you know they are different species?

Hint: The experts count the number of "ribs" between the pointy "spines" jutting out from the ends. How many ribs are there for every spine in the Niagara diatom? How many ribs to spines are there in the Yellowstone diatom?

Resources

Selected resources on evolution for middle school teachers and youth leaders

Books About Evolution for Teachers and Youth Leaders

- Burne, D. 2002. *Evolution: A beginner's guide to how living things adapt and survive.* New York: Dorling Kindersley.
- Charlesworth, B., and D. Charlesworth. 2003. *Evolution: A very short introduction.* Oxford: Oxford University Press.
- Gould, S. J., ed. 2001. *The book of life*. New York: W.W. Norton and Company.
- Howard, J. 1982. *Darwin: A very short introduction*. Oxford: Oxford University Press.
- Mayr, E. 2001. *What evolution is.* New York: Basic Books.
- Weiner, J. 1994. *The beak of the finch: A story of evolution in our time.* New York: Vintage Books.
- Zimmer, C. 2001. *Evolution, the triumph of an idea*. New York: Harper Collins Publishers.

Activities and Curricula About Evolution

- Benz, R. 2000. *Ecology and evolution: Islands of change*. Arlington, VA: NSTA Press.
- Lawrence Hall of Science. 2003. *Life through time*. Berkeley: University of California Press.
- Stein, S. 1986. *The evolution book.* New York: Workman Publishing.

Resources on Teaching About Evolution

American Association for the Advancement of Science

(AAAS). 1993. *Benchmarks for science literacy*. New York: Oxford University Press.

- American Association for the Advancement of Science (AAAS). 2001. Atlas of science literacy. Washington, DC: American Association for the Advancement of Science.
- Beardsley, P. M. 2004. Middle school student learning in evolution: Are current standards achievable? *The American Biology Teacher* 66: 604–612.
- Bybee, R. W., ed. 2004. Evolution in perspective: The science teacher's compendium. Arlington, VA: NSTA Press.
- Griffith, J. A., and S. K. Brem. 2004. Teaching evolutionary biology: Pressures, stress, and coping. *Journal of Research in Science Teaching* 41: 791–809.
- National Academy of Sciences (NAS). 1998. *Teaching about evolution and the nature of science*. Washington, DC: National Academy Press.
- National Research Council (NRC). 1996. *National science education standards.* Washington, DC: National Academy Press.
- National Research Council (NRC). 2000. Inquiry and the national science education standards: A guide for teaching and learning. Washington, DC: National Academy Press.

Resources on Learning About Evolution

- Bishop, B. A., and C. W. Anderson. 1990. Student conceptions of natural selection and its role in evolution. *Journal of Research in Science Teaching* 27: 415–427.
- Brumby, M. N. 1979. Problems in learning the concept of natural selection. *Journal of Biological Education* 13: 119–122.

Resources

- Clough, E. E., and C. Wood-Robinson. 1985. How secondary students interpret instances of biological adaptation. *Journal of Biological Education* 19: 125–130.
- Evans, E. M. 2000. The emergence of beliefs about the origins of species in school-age children. *Merrill-Palmer Quarterly* 46: 221–254.
- Evans, E. M. 2001. Cognitive and contextual factors in the emergence of diverse belief systems: Creation versus evolution. *Cognitive Psychology* 42: 217–266.
- Lawson, A. E., and W. A. Worsnop. 1992. Learning about evolution and rejecting a belief in special creation: Effects of reflective reasoning skill, prior knowledge, prior belief, and religious commitment. *Journal of Research in Science Teaching* 29: 143–166.
- Poling, D. A., and E. M. Evans. 2004. Are dinosaurs the rule or the exception? Developing concepts of death and extinction. *Cognitive Development* 19: 363–383.
- Poling, D. A., and E. M. Evans. 2004. Religious belief, scientific expertise, and folk ecology. *Journal of Cognition and Culture: Studies in the Cognitive Anthropology of Science* 4: 485–524.

Resources on Evolution and Creationism

- Jackson, D. F., E. C. Doster, L. Meadows, and T. Wood. 1995. Hearts and minds in the science classroom: The education of a confirmed evolutionist. *Journal* of Research in Science Teaching 32: 585–611.
- National Academy of Sciences. 1999. Science and creationism: A view from the National Academy of Sciences. 2nd ed. Washington, DC: National Academy Press.
- Numbers, R. L. 1992. The creationists: The evolution of scientific creationism. New York: Knopf.
- Scott, E.C. 2005. *Evolution vs. creationism, an introduction.* Berkeley: University of California Press.
- Skehan, J. W., and C. E. Nelson. 2000. The creation controversy and the science classroom. Arlington, VA: NSTA Press.

Web Resources about Evolution

http://evolution.berkeley.edu

Developed by the UC Berkeley Museum of Paleontology, this site supports a wealth of resources for teachers.

http://explore-evolution.unl.edu

This site provides information about the Explore Evolution project, with links to the museums where the Explore Evolution exhibit galleries are on display.

http://tolweb.org/tree

This site explores the National Science Foundationfunded Tree of Life Project.

www.nabt.org/sup/resources/ask.asp

This National Association of Biology Teachers site provides useful information about the teaching of evolution.

www.ncseweb.org

The home page for the National Center for Science Education, this site is a clearinghouse for information about the teaching of evolution.

www.nsta.org

This site provides information about resources available from the National Science Teachers Association.

www.nap.edu/books/0309053269/html/index.html

This site contains the entire text of the National Science Education Standards of the National Research Council.

www.pbs.org/wgbh/evolution

This PBS site includes video clips, interviews with scientists, and many other resources on evolution.

http://wonderwise.unl.edu

This site presents a series of nine multimedia science kits, each based on the research of a women scientist. These award-winning kits were developed by the same team that created the Explore Evolution project.

About the Authors

Linda Allison is an independent designer of learning experiences. She has created a wide range of educational tools and toys, including books, kits, and electronic media products for clients such as Texas Instruments, the Exploratorium, The Nature Company, Sony, Apple, and IBM. She has been a contributor to numerous award-winning projects, including the *New York Times* best-seller *Blood and Guts: A Working Guide to Your Own Insides*.

Judy Diamond, Ph.D. is the director of the Explore Evolution project and the Wonderwise, Women in Science learning series. Professor and curator at the University of Nebraska State Museum, she is the author with Alan B. Bond of *Kea, Bird of Paradox: The Evolution and Behavior of a New Zealand Parrot*, published by the University of California Press. She is also the author of *Practical Evaluation Guide, Tools for Museums and Other Informal Educational Settings*, published by AltaMira Press.

Sarah Disbrow, Ph.D. is an independent writer and editor of multimedia educational projects, museum exhibits, and trade book publications for Houghton Mifflin, Taunton Press, and Creative Homeowner Press. She is a contributing writer and an editor of the award-winning Wonderwise, Women in Science learning series and the editor of *Healthward Bound, An Owner's Manual for the Human Body*, produced to accompany the PBS program of the same name.

E. Margaret Evans, Ph.D. is a research investigator at the Center for Human Growth and Development at the University of Michigan. The Spencer Foundation and the National Science Foundation have funded her studies on the emergence of evolutionary concepts, including "Cognitive and Contextual Factors in the Emergence of Diverse Belief Systems: Creation Versus Evolution" published in *Cognitive Psychology.* Her dissertation was titled, "God or Darwin? The Development of Beliefs About the Origin of Species."

Carl Zimmer is the former senior editor of *Discover* magazine, a Guggenheim Foundation fellow, and the author of *Evolution, the Triumph of an Idea,* the companion volume to the PBS series broadcast in 2001. His latest book is *Soul Made Flesh: The Discovery of the Brain and How It Changed the World.*

Index

Index note: Entries beginning with a C indicate information contained in illustration section.

A

accumulate, definition of, 185 Acromyrmex, 16, 86, 89 actinomycetes, 87, 90, 92 activities: and assessment, xv, xx, xxi; and learning outcomes, xv, xvi, xvii-xix, xx, xxi; materials required for, xxii, xxiii; and National Science Education Standards, vii, xv, xvi, xvii–xix, xx; preparation time for, xxiii; and use of book, xv; and resources on evolution, 193. See also ants & fungus; diatoms; Galápagos finches; Hawaiian flies; HIV; humans & chimpanzees; whales adaptation, definition of, 185. See also environment; natural selection adaptive radiation, definition of, 185 adenine (A), 1-2, 56, 148, 149, 185. See also nucleotides adolescents, and development of concepts of evolution, 32 Africa, and emergence of HIV/AIDS, 61. See also Zambia African green monkey (Cercopithecus aethiops), C2 AIDS (acquired immunodeficiency syndrome): deaths from, 62; definition of, 185; origins of, C2, 44, 61. See also HIV alanine, 3 Ambulocetus natans, 167 American Association for the Advancement of Science (AAAS), 26 amino acids, and DNA, 2-3 anatomy, of animals, 173–77, 186, 188, 191 ancestor and ancestral, definition of, 185 animals, age of oldest fossils, 10. See also land

mammals; primates; specific animals antibiotics, 17, 87, 185. See also drugs antibody, definition of, 185 ants & fungus, as case study in evolution, C4: and activities, 88-99; background information on, 85-87; and examples of evolution, 16-17; learning outcomes and assessment questions for, xxi; and materials required for activities, xxii; and National Science Education Standards, xviii; and time scale for life on Earth, C1 apes, fossils of early, 10. See also chimpanzees; primates artificial selection, 9 artiodactyls, 168, 186 assessment: and reasoning patterns, 33; and use of book, xv, xx, xxi astronomers, C1 Atlantic bottlenose dolphin (Tursiops truncatus), C8 Atlas of Science Literacy, 26, 27 Atta, 86 attribute, definition of, 186

B

bacteria: and antibiotics, 17, 87, 92; definition of, 186; and genetic variation, 7; and mutations, 8; and parasitic fungi, 17, 87, 92; replication of, 3, 5. *See also* actinomycetes baleen whales, C8 bases, and DNA, 2, 149 *Basilosaurus*, 167, 186 B cells, 43 beaks. *See* Galápagos finches

Index

beetles, and variation, 6 Benchmarks for Science Literacy, 26 Biblical literalism, xii, 35 biology, and importance of evolution, 10, 42 bipedalism, and human evolution, 21, 152 birds. *See* Galápagos finches blowhole, 186 blue whale, C8 Boag, Peter, 124 bonobo (*Pan paniscus*), C7 books, about evolution, 193 brain: comparison of human and chimpanzee, 156; and human evolution, 21

C

canine teeth, 186 carbon, 10 Catholics, and creationism/evolution controversy, xii cattle, domestication of, 8-9 cell division, 5 cell membrane, 186 childhood, of chimpanzee, 156 chimpanzees (Pan troglodytes), C2: characteristics of, 156; and human evolution, 10. See also humans & chimpanzees; primates chromosome: definition of, 190, 186; and differences between humans and chimpanzees, 150, 160 climate: and diatoms, 16, 66, 68, 79-80; and Galápagos finches, 19–20, 123, 124, 139, 141-45; and pollen, 77-78, 81-82 coevolution: definition of, 186; and relationship between ants and fungus, 16-17, 85-86, 95-98 cold viruses, 44 communication, by chimpanzees, 156 contagious, definition of, 186 controls, for experiments, 92, 93 core samples: definition of, 186-87; and

diatoms, 67–68, 76, 78, 79–80, 81–82 courtship behaviors, of *Drosophila* flies, 18, 101–105, 107, 109. *See also* mating rituals creationism, xi–xiv, 35–36, 194 creationist reasoners, 32, 35–36 crime and criminology, and diatoms, 72 Currie, Cameron, C4, 85, 86, 92, 95 *Cyclocephala sexpunctata*, 6 cytosine (C), 1–2, 56, 148, 149, 187. *See also* nucleotides

D

dances. See courtship behaviors Daphne Major. See Galápagos Islands Darwin, Charles, 9, 11, 14, 16, 17, 19, 20, 21, 22, 121–22 deaths, from HIV/AIDS, 62. See also crime and criminology descendant, definition of, 187 Descent of Man, The (Darwin 1871), 21 diatomaceous earth, 71 diatoms, as case study in evolution: and activities, 69-84; background information on, 65-68; definition of, 187; and examples of evolution, 14–16; learning outcomes and assessment questions for, xxi; and materials required for activities, xxii; and National Science Education Standards, xvii; and time scale for life on Earth, C1; and timeline of evolution, C3 diverse, definition of, 187 DNA (deoxyribonucleic acid): and basic principles of evolution, 1-5; definition of, 187; and differences between humans and chimpanzees, 147-50, 157-64; and evolution of land mammals, 11–12, 168; and human evolution, 21–22; of T cell, 48; and viruses, 43, 54 DNA fingerprinting, 187 Dobzhansky, Theodosius, vii

176, 177, 180–82 double helix, of DNA, 1–2 *Drosophila* flies. *See* Hawaiian flies drought. *See* climate drugs, for HIV/AIDS, 62. *See also* antibiotics dual frameworks, and patterns of reasoning, 37

E

Earth, age of, C1, 9–10 ecology, and importance of evolution, 10 eggs, and mechanisms of heredity, 5 Egypt, 167 elementary grades, and teaching of evolution, 26, 30-31 elephant seals, 17 endemic, definition of, 108 Env (surface protein), 14 envelope proteins, 47 environment, and diatoms, 83. See also climate; natural selection enzymes, 47, 187 Escherichia coli, 7 Escovopsis (crop pest), 86-87, 90, 92, 95-98 Evans, E. Margaret, viii, xv evidence, for evolution, 10-12, 15, 41, 42 evolution: basic principles of, 1-10; and creationism controversy, xi-xiv, 35-36; definition of, 187; evidence for, 10-12, 15, 41, 42; examples of, 13-23; introduction to for children, 41-42; selected resources on, xv, xxiii, 193–94; teaching and learning about, 25-37. See also natural selection; activities; ants & fungus; diatoms; Galápagos finches; Hawaiian flies; HIV; humans & chimpanzees; whales evolutionary tree. See tree of life excavation, of fossils, 169-71, 187 Exhibit Museum of Natural History (University of Michigan), viii existential concerns, and development of

children's concepts of evolution, 31, 32 experiential model, of learning, vii, 33 experiments, setting up and running of, 92–94 Explore Evolution project, vii–viii, xxiii extinction: definition of, 187; and development of children's concepts of evolution, 32 eyes, and animal anatomy, 174

F

farms and farming, by ants, 85 fertilization: definition of, 187; and mechanisms of heredity, 5 finches. See Galápagos finches fish, and whales, 165 flies. See Hawaiian flies flowers, and insects, 16 food chain, and diatoms, 65, 72 food supply. See plants foot, of human and chimpanzee compared, 152 forensics. See crime and criminology fossils and fossil records: age of oldest, 10; definition of, 187-88; of diatoms, 16, 65; of humans and hominids, 21, 150; of whales, 22-23, 165-68, 169-83. See also paleontologists and paleontology 4-H Youth Development program, vii, viii, xv, 29 - 30Fritz, Sheri, 68, 74, 76 fruit flies. See Hawaiian flies fungus. See ants & fungus

G

Galápagos finches, as case study in evolution, C6: and activities, 125–45; background information on, 121–24; and examples of evolution, 19–20; learning outcomes and assessment questions for, xxi; and materials required for activities, xxii; and National

Index

Science Education Standards, xviii; and time scale for life on Earth, C1 Galápagos Islands, and scientific research, 121, 125, 126, 141-45 genes: definition of, 188; and DNA, 3; and variation, 5-7. See also chromosome; DNA; genetic code; genetic disorders; mutations; nucleotides; RNA; variation genetic code: definition of, 188; and differences between humans and chimpanzees, 149, 160. See also DNA genetic disorders, 7 geology, and evidence for evolution, 41. See also fossils and fossil record; Ice Age Geospiza fortis, 19, 123, 126 Gingerich, Philip, 22, 165, 166-68, 172, 179, 182 Gish, Duane, xi glycine, 3 goal-directed reasoning, 34, 35 gorilla (Gorilla gorilla), C7 Grant, Peter & Rosemary, 19-20, 121, 122-24, 126 Greenland, 10 guanine (G), 1-2, 56, 148, 149, 188. See also nucleotides

H

habitats, and species, 102. See also environment
Hawaii, isolation of and development of new species, 101–105
Hawaiian flies, as case study in evolution, C5: and activities, 106–20; background information on, 101–105; and examples of evolution, 17–18; learning outcomes and assessment questions for, xxi; and materials required for activities, xxii; and National Science Education Standards, xviii; and time scale for life on Earth, C1
heredity, 3, 5. See also genes; inheritance high schools, and teaching of evolution, 28, 32 hippopotamus (*Hippopotamus amphibius*), C8, 168

HIV (human immunodeficiency virus), as case study in evolution: activities on, 47–63; background information on, 43–46; definition of, 188; and examples of evolution, 13–14; learning outcomes and assessment questions for, xxi; and materials required for activities, xxii; and National Science Education Standards, xvii; primates and origins of, C2; and time scale for life on Earth, C1. *See also* AIDS

humans: age of oldest fossils of, 10, 21; DNA and nucleotides in, 2; and genes for proteins, 3; and mutations, 7, 8–9. *See also* humans & chimpanzees

humans & chimpanzees, as case study in evolution, C7: and activities, 151–64; background information on, 147–50; and examples of evolution, 20–22; learning outcomes and assessment questions for, xxi; and materials required for activities, xxii; and National Science Education Standards, xix; and time scale for life on Earth, C1. *See also* chimpanzees; humans Huxley, Thomas, 20 hybrids, and species, 15 hypotheses, and scientific theories, 11, 12, 29

Ice Age, and Yellowstone Lake, 66 identification, of diatoms, 74–75 immune system: definition of, 188; and HIV, 45, 62; and viruses, 14, 43–44 infection, routes of for HIV, 61, 62 influenza, 44 informed naturalistic reasoners, 32, 33–34 inheritance, definition of, 33, 188. *See also* heredity inquiry-based learning, vii, 29–30, 33 insects, and pollination of flowers, 16. See also ants & fungus; Hawaiian flies
Institute for Creation Research, xi
intelligent design, 36. See also creationism
intentional reasoning, 35, 36
Iowa, and 4-H Youth Development program, viii
isolation, and new species, 14–15, 16, 102, 108

J

John Paul, Pope, xii, 35

K

Kaessmann, Henrik, 22, 147, 148, 149–50 Kaneshiro, Ken, 101, 103–105, 110 Kansas Museum and Biodiversity Center (University of Kansas), viii Kelvin, Lord, 9 kindergarten, and teaching of evolution, 26, 30–31

L

lactase, 9 lactose intolerance, 9 lakes, and diatoms, 65, 67. See also Yellowstone Lake land mammals: and evolution of whales, 22-23, 165; and tree of life, 11-12 leaf-cutter ants, 85, 86-87, 188 learning: and development of children's concepts of evolution, 30–32; inquirybased and experiential models of, vii, 29-30; research on and teaching of evolution, 32-37; resources on, 193-94 learning outcomes, and use of book, xv, xvi, xvii-xix, xx, xxi. See also National Science Education Standards legs, and animal anatomy, 175, 176 Lenski, Richard, 8 Lepiotaceae, 89

life, oldest evidence of, C1 lifespan, of chimpanzees, 156 Linnaeus, Carl, 20 Lucy (fossil hominid), 150

M

Madagascar, 16 mammals. See animals; land mammals mandrill, C2 materials, required for activities, xxii, xxiii mating rituals, of Drosophila flies, 18, 101-105, 110-14. See also courtship rituals; sexual reproduction Max Planck Institute for Evolutionary Anthropology, 147 Medawar, Peter, 29 medicine, and importance of evolution, 10. See also AIDS; antibiotics; drugs; HIV; vaccines; viruses Michigan State University, 8 microbiology, and importance of evolution, 10middle schools, and teaching of evolution, 28, 31 - 32milk, digestion of, 9 Minnesota, and 4-H Youth Development program, viii mixed reasoners, 33, 36–37 molar tooth, 188 molecular clock, 157, 188 molecule, 188 monkeys, anatomy of, 174, 175, 176, 177; and HIV, C2. See also primates moths, 16 mountain sheep, 17 mud, and diatoms, 65, 78 mutations, genetic: and basic principles of evolution, 3, 7–8; definition of, 188–89; and differences between humans and chimpanzees, 157, 160-63; and HIV, 45; rate of, 158; and viruses, 14, 54-59. See also variation

Index

mutual dependency, 189

N

National Association of Biology Teachers, 25 National Center for Science Education (NCSE), xi, xiv National Research Council (NRC), 25 National Science Education Standards (NSES), vii, xv, xvi, xvii–xix, xx, xxiii, 25-26, 28-29 natural selection: and basic principles of evolution, 7-9; definition of, 34, 189; and Galápagos finches, 19-20, 140; and new species, 15 Neanderthal humans, 149, 189 Nebraska, and 4-H Youth Development program, viii necks, and animal anatomy, 177 novice naturalistic reasoners, 32, 34–35 nucleotides: and basic principles of evolution 1–2, 3, 4; definition of, 189; and differences between humans and chimpanzees, 157, 160; and family histories in DNA, 148-49; and virus strains, 56 nucleus, of cell, 48, 189

0

On the Origin of Species (Darwin), 20 orangutan (Pongo pygmaeus), C7, 189 orchids, 16 organism, definition of, 189 Owen, Sir Richard, 20

P

Pääbo, Svante, 22, 147, 148, 149–50, 157, 160 *Pakicetus*, 166–67, 189
Pakistan, 166
paleontologists and paleontology, 168, 172, 189–90. See also fossils and fossil record

parasites, 17, 190 partnerships, of species, 16 peacocks, 17, 103 petri dish, 190 physics, and scientific evidence, 41 plants: age of oldest fossils, 10; and food supply of Galápagos finches, 19, 123, 135, 141–45; insects and pollination of, 16. See also pollen police. See crime and criminology pollen: and climate conditions, 77–78, 81–82; definition of, 190 pollution, and diatoms, 70 pond scum, 72 population: definition of, 190; of Hawaiian flies, 115 precursor cell, 5 predator, 190 prediction, and sexual selection by Hawaiian flies, 115 preparation time, for activities, xxiii preschool children, and development of concepts of evolution, 30-31 primates: definition of, 190; and evolution of humans, 20-22; fossils of, 10, 150; and origins of HIV/AIDS, C2, 61. See also apes; chimpanzee; humans & chimpanzees; monkeys Princeton University, 19 proteins: definition of, 190; and DNA, 2-3, 4 Protestants, and creationism/evolution controversy, xii proximate cause reasoning, 35

R

radioactive atoms, 9–10 reasoning, and teaching of evolution, 31, 32–37 receptor gene, 5 receptors, and cell structure, 48, 190 religion, and creationism/evolution controversy, xi–xii, xiii, 35–36 replication: of bacteria, 3, 5; of virus, 190 reproduction, of diatoms, 70. *See also* sexual reproduction reproductive success, 190 resistance, of HIV to drugs, 62 resources, on evolution, xv, xxiii, 193–94 ribosome, 3 ribs, and animal anatomy, 177 RNA (ribonucleic acid): and basic principles of evolution, 3, 4; definition of, 190; and viruses, 43, 47, 54, 56 *Rodhocetus*, 22, 167–68, 172, 179, 180–82

S

Sam Noble Oklahoma Museum of Natural History (University of Oklahoma), viii scanning electron microscope (SEM), and diatoms, 74 science: and creationism/evolution controversy, xi-xiii; and evidence for evolution, 41; inquiry-based activities and teaching of, 29-30; and use of word "theory," 11, 12, 42 Science Museum of Minnesota, viii science museums, and Explore Evolution project, viii Scott, Eugenie C., xi sediments: definition of, 190; and diatoms, 67,76 selection. See artificial selection; natural selection; sexual selection sexual reproduction, and new species, 15, 103–105. See also replication; reproduction; sexual selection sexual selection: definition of, 191; and Hawaiian flies, 17-18, 115-19. See also courtship behavior; mating rituals; sexual reproduction shapes, of diatoms, 69, 74 shark, 180-82

Shero, Brian, 66 siblings, and genetic variation, 7 silica, and diatoms, 65, 70 singing and songs. See courtship behavior SIV (simian immunodeficiency virus), C2 size, of diatoms, 69, 71 skulls, of animals, 174 social animals, chimpanzees as, 156 solar system, C1 sooty mangabey (Cercocebus torquatus atys), C2species, formation of new: definition of, 191; of diatoms, 14-16, 68, 72, 74-75, 77, 82; of Drosophila flies, 18, 101-105, 107, 108, 109; of Galápagos finches, 121-24, 125 sperm, and heredity, 5 spine, and animal anatomy, 177 Stephanodiscus niagarae, 16, 67, 74, 82 Stephanodiscus yellowstonensis, 15–16, 66–68, 74,82 strains, of viruses, 45, 56-57, 191 strands, of DNA, 2 Sulfolobus solfataricus, C1 surface proteins, 14

T

T cells, and immune system, 13, 43, 44, 48 teaching, about evolution: and development of children's concepts of evolution, 30–32; grade level comparison of, 26, 28; importance of, 25; and inquiry-based activities, 29–30; and research on learning, 32–37; resources for, 193. *See also* National Science Education Standards teeth, and animal anatomy, 174, 186, 188 Tennyson, Alfred, 16 territories: of chimpanzees, 156; of Hawaiian flies, 114 Texas, and 4-H Youth Development program, viii Texas Memorial Museum (University of Texas

Index

at Austin), viii theology, and creationism/evolution controversy, xii theory: definition of, 191; use of word in science, 11, 12, 42 Theriot, Edward, 66, 74, 76 Thewissen, J. G. M., 167 thymine (T), 1–2, 56, 148, 149, 191. See also nucleotides time: and age of Earth, 9-10; definition of as concept in evolution, 34; and diatom evolution, C3; and origins of universe, C1 toothed whales, C8 transitional forms, of species, 68, 77, 82, 191 tree of life: and evidence for evolution, 11–12; and fungus, 17 Trichoderma, 97 twins, and genetic variation, 7

U

universe, origin of, C1 University of California Museum of Paleontology, 33 University of Hawaii, 101, 110 University of Kansas, viii University of Michigan, viii, 22 University of Nebraska, viii, 44 University of Oklahoma, viii University of Texas at Austin, viii, 68 uracil, 56 uranium, 9

V

vaccines: definition of, 191; for HIV, 46, 54, 58–59, 62; and immune system, 44 variation: and basic principles of evolution, 5–7; definition of, 33, 191; and Galápagos finches, 19. *See also* mutations variation, inheritance, selection, and time (VIST), 33–34, 42 vertebrae, and animal anatomy, 177, 191 virologist, 192 viruses: activity to illustrate attacks by, 49–53; background information on, 43–44; definition of, 192; and examples of evolution, 13–14; and genetic mutations, 54–55; parts of, 47; strains of, 45, 56–57. *See also* HIV

W

walking postures, of humans and chimpanzees compared, 152. See also bipedalism water, and diatoms, 65, 70, 72 web sites, and resources on teaching of evolution, xxiii, 33, 194 whales, as case study in evolution, C8: and activities, 169-83; background information on, 165-68; and examples of evolution, 22–23; learning outcomes and assessment questions for, xxi; and materials required for activities, xxii; and National Science Education Standards, xix; and time scale for life on Earth, C1 Whitlock, Cathy, 68, 81 Wilberforce, Bishop Samuel, 20–21 wolf, anatomy of, 174, 175, 176, 177 Wood, Charles, 44-46 Wyoming, and 4-H Youth Development program, viii. See also Yellowstone Lake

X

X chromosome, 150, 192

Y

Yellowstone Lake, and diatoms, 15, 66–68, 81–82

Z

Zambia, 45, 46 Zimmer, Carl, vii–viii, xv