Earth and Space Sciences





## Overview

90 minutes

Many different factors are contributing to the increase in Earth's average global temperature. One of these factors is the release of the greenhouse gas methane to the atmosphere by certain kinds of animals. Cows, for example, burp methane gas as a natural part of digesting their food. As scientists search for ways to reduce the rate of climate change, some are investigating how feeding cows a kind of seaweed called Asparagopsis can help to reduce the amount of methane in their burps.

MS and HS

## **Lesson-level Performance Expectation (Lesson Objective):**

Develop a model to explain how adding seaweed to the diet of cows affects the amount of methane gas released to Earth's atmosphere and how changing the amount of methane in the atmosphere affects the rate of climate change.

## **Lesson Summary**

- 1. Students share ideas about a puzzling news headline (phenomenon of reducing cow burps to slow the rate of climate change).
- 2. Students create a model to explain why humans burb and read an article to obtain information about gases in human burps.
- 3. Students revisit the news headline to shift their focus from human burps to cow burps.
- 4. Students watch the film Our Beautiful Planet: The Climate Secrets of Cows.
- 5. Students use scientific information and data provided in the film to identify cause-andeffect relationship between the amount of seaweed cows eat and the amount of methane contained in their burps.
- 6. Students develop a model to explain the phenomenon.

#### **Materials**

Per student or pair of students

- Our Beautiful Planet: The Climate Secrets of Cows film
- · Whiteboard or poster paper and markers
- "Why Do I Burp?" (article)
- "An unusual snack for cows, a powerful fix for climate" (article)
- Feeding cows a small amount of seaweed can have a big impact on the planet (video)

## **NSTA Collection of Resources** for Today's Daily Do

NSTA has created a How Can a Cow's Diet Affect the Climate? collection of resources to support teachers and families using this task. If you're an NSTA member, you can add this collection to your library.



#### **SCIENCE AND ENGINEERING PRACTICES**

#### **Asking Questions and Defining Problems**

Ask questions to identify and clarify evidence and/or the premise(s) of an argument.

#### **Developing and Using Models**

Develop and/or revise a model to show the relationships among variables, including those that are not observable but predict observable phenomena.

#### **DISCIPLINARY CORE IDEAS**

# ESS3.C: Human Impacts on Earth System

Typically as human populations and per-capita consumption of natural resources increase so do the negative impacts on Earth unless the activities and technologies involved are engineered otherwise.

#### **ESS3.D: Global Climate Change**

Human activities, such as the release of greenhouse gases from burning fossil fuels, are major factors in the current rise in Earth's mean surface temperature (global warming). Reducing the level of climate change and reducing human vulnerability to whatever climate changes do occur depend on the understanding of climate science, engineering capabilities, and other kinds of knowledge, such as understanding of human behavior and on applying that knowledge wisely in decisions and activities.

## CROSSCUTTING CONCEPTS

#### **Patterns**

Patterns can be used to identify cause and effect relationships.

#### **Stability and Change**

Stability might be disturbed either by sudden events or gradual changes that accumulate over time.

## This lesson could be one in a series of lessons building toward:

#### MS-ESS3-3. Apply scientific principles to design a method for monitoring and minimizing a human impact on the environment.

[Clarification Statement: Examples of the design process include examining human environmental impacts, assessing the kinds of solutions that are feasible, and designing and evaluating solutions that could reduce that impact. Examples of human impacts can include water usage (such as the withdrawal of water from streams and aquifers or the construction of dams and levees), land usage (such as urban development, agriculture, or the removal of wetlands) and pollution (such as of the air, water, or land).]

#### MS-ESS3-5. Ask questions to clarify evidence of the factors that have caused the rise in global temperatures over the past century.

[Clarification Statement: Examples of factors include human activities (such as fossil fuel combustion, cement production, and agricultural activity) and natural processes (such as changes in incoming solar radiation or volcanic activity). Examples of evidence can include tables, graphs, and maps of global and regional temperatures, atmospheric levels of games such as carbon dioxide and methane, and the rates of human activities. Emphasis is on the major role that human activities play in causing the rise in global temperatures.]







#### Safety -

NSTA encourages K-12 teachers and school leaders to promote and support the use of science activities in science instruction and work to avoid and reduce injury. Additionally, NSTA recommends teachers and school leaders visit the NSTA Safety Resource page for up-to-date information on safety issues and guidelines.

S = Students T = Teachers

## Phenomenon

Adding seaweed to the diet of cows can slow the rate of climate change (slow the rate at which Earth's average global temperature is rising).

## **Experiencing the Phenomenon**

- 1. Tell students that you read an interesting article this morning and you want to share it with them. Project the headline below, and have students read it.
  - S Observe the headline, "An unusual snack for cows, a powerful fix for climate—Feeding them seaweed slashed the amount of methane they burp into the atmosphere," then share initial thinking about the headline with a partner.
  - Move around the room and encourage students to record any questions that arise from reading the headline and/or listening to their partner's ideas.

Have student pairs share their questions with the class. Student questions could include the following:

- Do cows really eat seaweed?
- How could seaweed affect burps?
- What is methane?
- How could what we feed cows fix climate?
- 2. Tell students that cows have been around for a very long time. Ask students, "In what ways do humans depend on cows?" The goal here is to get students thinking about all the ways humans depend on cows.
  - Students share examples of how humans depend on cows.
  - Remind students that not all people depend on cows in the same way; for example, some students

### Using Artifacts and/or Discussions to Formatively Assess Student Learning

Students use scientific information and principles to develop a model that addresses the idea that changing the diet of cows can help reduce the rate of climate change (relationships of human impact on the environment).

Look for student models to include:

- · Methane is produced when cows digest the food
- · Cows burp methane into the atmosphere.
- There are many more cows living on the planet than in the past which has caused an increase in the amount of methane in Earth's atmosphere.
- Methane is a greenhouse gas that traps heat in the atmosphere.
- Some cows are eating a diet that includes small amounts of seaweed.
- The seaweed reduces the amount of gas a produced in cow stomachs (analogous to humans eating antacids to reduce the amount of gas produced by a human stomach).
- · Reducing the amount of methane in Earth's atmosphere could help decrease the rate at which Earth's average global temperature is rising.

may not eat meat or dairy products. If necessary, make clear to students this is not a debate about the ways some people depend on (or don't depend on) cows; they are only making a list of how humans currently depend on cows.

Students' ideas will vary. But they may say that humans depend on cows for food (milk, meat, and other products like cheese), leather goods, and as work animals.

Next, ask students, "Why do you think cow burps would be a problem now, especially since cows have been around for thousands of years?"



- Share ideas with the class.
- If only a few students volunteer to share ideas, ask them to turn and talk with a partner or small group, then pose the question again.

Students' ideas will vary, but students will likely focus on the idea that there are more people on Earth and more people means more cows (and more cow burps).

- 4. Ask students to think about the questions they have, and ask, "What do you think we need to figure out first to explain how feeding cows seaweed reduces the amount of methane they burp into the atmosphere?"
  - Share investigation ideas and/or information they need to explain the phenomenon.
  - As students share, focus the class on ideas shared about figuring out what a burp is and how it can affect the Earth's climate.

### **Students as Scientists**

- 5. To figure out what a burp is, have students start by figuring out something they are familiar with: a human burp. Ask them to recall times when they've burped or been with someone else who burped. Divide students into small groups, and have them discuss the following prompts:
  - What is a burp?
  - Is there any food or drink that makes you burp?
  - Why do you burp?
  - How do you feel before and after you burp?
  - Share with group members personal experiences with burps/burping.
- 6. Provide each group of students a whiteboard (or poster paper) and markers, and ask them to develop a model to explain what they think happens inside their body to produce a burp and what happens to the burp when it leaves the body.
  - S Create a group consensus model that explains how our body produces a burp and what happens to the burp when it comes out.

- Use student models to quickly assess what students currently understand about burps.
- Have students share their model and ideas during a whole-class discussion. Student models may represent some of the following ideas:
  - A burp is an air bubble that comes from your
  - You burp out gases that are in the foods you eat or drink (soda, for example).
  - You burp when you drink or eat too fast and swallow lots of air.
  - My friend can swallow air and burp out words.

Explain to students that we burp when our body needs to get rid of excess gas in our stomach. Burps are usually caused by swallowing air (gas) when eating or drinking. Extra gas can also be produced as part of the digestive process and can also be released as a burp.

- Next, ask students to brainstorm ways humans can avoid having excess gas in their stomachs.
  - Work with group members to brainstorm ways humans can avoid the need to burp.
  - Move from group to group, and if necessary, help facilitate discussion by sharing one or more of the following prompts: What types of food or drink (other than soda) cause you to burp more than others? Have you or someone in your family ever taken medicine to reduce the amount of gas in their stomachs?
- 9. Have students share their ideas with the class; record all ideas in a common space. Student shares could include the following:
  - · Avoid eating specific spicy or hot foods that make them burp.
  - Take medicines (antacids) like Tums®, Rolaids®, GasX®, etc., to reduce gas.

Acknowledge that students have produced a lot of good information about burps. Then point out one question about human burps that hasn't been answered yet: What gases do humans burp? (Do we burp methane?)

10. Have students read the article "Why Do I Burp?" to figure out what gasses human burps contain.



- Read "Why Do I Burp?"
- This article is short and has a read-aloud feature built in. The article does not go into specific scientific processes but does identify some of the gasses that human burps contain.
- 11. Next, summarize for students that burping is something that happens naturally. Some foods and drinks can make our stomachs produce more gas than others, and products are available that reduce the amount of gas produced when we digest our food. Most of the time our burps contain nitrogen, oxygen, and carbon dioxide.

Return to the headline and read it aloud to students. Ask students which questions we can now answer

- S Identify questions the class can now answer (and share the answers).
- Use a check mark or other system to show which questions the class has answered. Consider recording the answers the students share on the class's list of questions.
- 12. Ask students what else they need to know to explain this headline. As students share their ideas, focus their attention on ideas shared about needing information about what's in cow burps, evidence that feeding cows seaweed makes them burp less, and how reducing the amount of methane in the air might affect the Earth's climate.

Tell students you have a film you would like them to watch that shares information about research on feeding cows seaweed and how methane affects Earth's climate. Play Our Beautiful Planet The Climate Secrets of Cows.

- S Record information that can help explain how feeding cows seaweed reduces the amount of methane they burp into the atmosphere.
- Consider showing the film in short segments to allow students time to record information. You may want to replay parts of the film that share information about methane and how methane gas in the atmosphere affects Earth's climate.

Have students return to their small groups and discuss the following questions:

- What is methane gas, and how does it affect the climate?
- Why would scientists be concerned about cow burps?
- 13. Bring students back together. Ask the groups to share their answers to one or both of the questions. Create a class record of information shared. Students will likely share the following information obtained from the film:
  - Methane gas is produced when a cow digests food.
  - Methane gas is released when the cow burps.
  - Methane gas is a greenhouse gas and is found in the atmosphere.
  - Because there are so many cows, more methane is being released into the air than in the past, and this is causing a problem.
  - Scientists think that adding seaweed to a cow's diet helps reduce the amount of methane gas they
  - Scientist have conducted an investigation to gather data about the amount of methane cows produce when they eat seaweed.
- 14. Present the data shared in the film to students. Screenshots from the film and the published results are shown below. The data is also shared in the How does a cow's diet affect the climate? collection of resources.
  - S Work with group members to identify patterns in data presented in the bar graph Results (with A. Armata) and line graph Beef Cattle-Davis, CA, and patterns between the two data sets.
  - Move from group to group prompting students to identify patterns in the data. You might ask, "What pattern(s) did Dr. Kebreab notice in the data represented in the graphs?" and/or "How do the patterns in the data (and between data sets) help support (or refute) the claim that feeding cows seaweed reduces the amount of methane they burp?"
- 15. Bring the students back together. Ask the groups to share the patterns they noticed in each data set and between the two data sets. Students should recognize a cause-and-effect relationship between

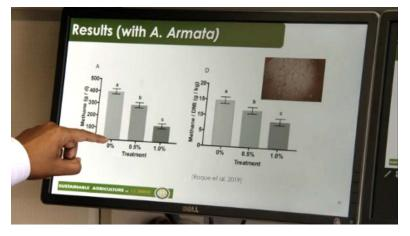


the amount of seaweed in the cows' diets and the amount of methane gas the cows release.

Optional: Some students may benefit from more detail about how methane gas is produced as a by-product of cows' digestion. The Feeding cows a small amount of seaweed can have a big impact on the planet video could also prompt further investigation of the chemical reaction that takes place in a cow's rumen when it eats a traditional diet versus one that includes seaweed.

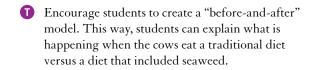


- 16. Now that students have learned more about methane gas and how it is related to both cows and climate, ask them to develop a model that explains the headline: "An unusual snack for cows, a powerful fix for climate—Feeding them seaweed slashed the amount of methane they burp into the atmosphere."
- 17. Before students develop their model (individually or in small groups), collaboratively create a list of components the models should include. This "musthave" list of components should include cows, cow stomach (representation of cow stomachs does not need to be scientifically accurate), seaweed, methane gas, and the atmosphere.
  - S Develop a model to explain how feeding cows seaweed reduces the amount of methane they release to the atmosphere, which in turn affects the Earth's climate. Use words, pictures, and/or symbols to represent components and interactions among components.




Group A cows were fed a standard diet of grain mix, alfalfa, chopped wheat, cottonseed and almond hull. Group B cows were fed a diet in which 0.5% of the standard diet was replaced with seaweed. Group C cows were fed a diet in which 1% of the standard diet was replaced with seaweed.

SOURCE: OUR BEAUTIFUL PLANET: THE CLIMATE SECRETS OF COWS



Look for student models to include the following:

- Methane is produced when cows digest the food they eat.
- Cows burp methane into the atmosphere.
- Many more cows are living on the planet than in the past, which has caused an increase in the amount of methane in Earth's atmosphere.
- Methane is a greenhouse gas that traps heat in the atmosphere.
- Some cows are eating a diet that includes small amounts of seaweed. The seaweed reduces the amount of gas a cow's stomach produces (similar



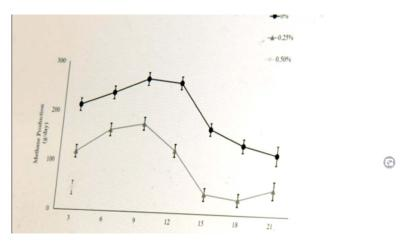
SOURCE: HTTPS://WWW.SCIENCEDIRECT.COM/SCIENCE/ARTICLE/ABS/PII/S0959652619321559

to when humans take Tums®, Rolaids®, and other antacids).

- Reducing the amount of methane in the atmosphere could help decrease the rate of climate change.
- End the lesson by having students use their models to share ideas about how human actions can negatively and positively affect the Earth's climate.

Ask students, "Besides feeding cows seaweed, what other actions can we take to help reduce the amount of methane in the Earth's atmosphere?" Students' answers will vary but should include the idea that we could limit our use/dependence on animal products; less dependence on cows would cause the number of cows on the planet to decrease (over time) which would decrease the amount of methane released to the atmosphere.

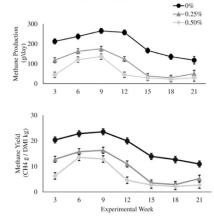
Note: Depending on when in a unit/ curriculum this lesson is taught, the modeling task could be used to assess student understanding about how food moves through a series of chemical reactions in which it is broken down and rearranged to form new molecules, to support growth, or to release energy (LS1.C Organization for Matter and Energy Flow in Organism).



Beef cattle fed a standard diet (0% seaweed), a 0.25%-seaweed diet, and 0.50%-seaweed diet over 21 weeks.

SOURCE: OUR BEAUTIFUL PLANET: THE CLIMATE SECRETS OF COWS

Fig 3. Asparagopsis taxiformis inclusion effects on methane emissions during the 21 week experimental period.



Roque BM, Venegas M, Kinley RD, de Nys R, Duarte TL, et al. [2021] Red seaweed (Asparagopsis taxiformis) supplementation reduces enteric methane by over 80 percent in beef steers. PLOS ONE 16[3]: e0247820.

HTTPS://DOI.ORG/10.1371/JOURNAL.PONE.0247820 HTTPS://JOURNALS.PLOS.ORG/PLOSONE/ARTICLE?ID=10.1371/JOURNAL. PONE.0247820

# nsta Daily D&

The NSTA Daily Do is an open educational resource (OER) and can be used by educators and families providing students distance and home science learning.

**Full NSTA Daily Do Library** 

# About the Our Beautiful Planet Film Series

his lesson is based on information provided in *Our Beautiful Planet The Climate Secrets of Cows*. *Our Beautiful Planet* is a fascinating new series highlighting the work that climate scientists around the country are doing to solve some of the world's most pressing issues. These dedicated scientists are seeking to better understand and plan for the realities of our changing climate. Using cutting edge technology and innovative problem solving, their answers are sometimes found in rather surprising and unexpected places. Our series brings the viewer along for the ride to some of the most important field work being done today, taking the science out of the classroom and into the world. These compelling stories will not only teach our viewers crucial scientific principles, but will also inspire them to use science to examine the issues their own communities face in this changing world and climate. Through these films, we hope scientists and citizens alike can come together to safeguard our environment and to protect our beautiful planet. Productions by Kikim Media. Support provided by Kennebunkport Climate Initiative.

## KIKIM MEDIA



## Meet the Scientist from Our Beautiful Planet

#### Ermias Kebreab

Ermias Kebreab is associate dean for global engagement in the College of Agricultural and Environmental Sciences at the University of California at Davis (UC Davis), as well as director of its World Food Center. He is a renowned scholar and skilled administrator with extensive experience in sustainable agriculture and animal science. Kebreab oversees the advancement of the college's international goals while working in collaboration with extensive internal and external partnerships to solve the grand challenges facing our global food systems. Kebreab also holds the Sesnon Endowed Chair in the Department of Animal Science. He has conducted extensive research in developing strategies for using feed additives to reduce methane emissions from livestock and has authored more than 250 peer-reviewed publications. He chairs the United Nations Food and Agriculture Organization Technical Working Group on Methane, is a committee member on the National Academy of Sciences Panel on Nutrient Requirements of Dairy Cattle, and is a contributing author on the Intergovernmental Panel on Climate Change committee refining guidelines for accounting methane emissions from livestock. Hailing from the East African nation of Eritrea, Kebreab received his B.S. in biology from the University of Asmara, followed by an M.S. in integrative biology and a Ph.D. in ecological modeling from the University of Reading in the United Kingdom. He has previously served as the associate vice provost of Academic Programs for Global Affairs and as the deputy director of the Agricultural Sustainability Institute at UC Davis.



#### Learn More

www.kikim.com • www.kportclimate.org